Effects of Data Quality Vetoes on a Search for Compact Binary Coalescences in Advanced LIGO's First Observing Run

> B P Abbott¹, R Abbott¹, T D Abbott², M R Abernathy³, F Acernese^{4,5}, K Ackley⁶, C Adams⁷, T Adams⁸, P Addesso⁹, R X Adhikari¹, V B Adya¹⁰, C Affeldt¹⁰, M Agathos¹¹, K Agatsuma¹¹, N Aggarwal¹², O D Aguiar¹³, L Aiello^{14,15}, A Ain¹⁶, B Allen^{10,17,18}, A Allocca^{19,20}, P A Altin²¹, S B Anderson¹, W G Anderson¹⁷, K Arai¹, M C Araya¹, C C Arceneaux²², J S Areeda²³, N Arnaud²⁴, K G Arun²⁵, S Ascenzi^{26,15}, G Ashton²⁷, M Ast²⁸, S M Aston⁷, P Astone²⁹, P Aufmuth¹⁸, C Aulbert¹⁰, S Babak³⁰, P Bacon³¹, M K M Bader¹¹, P T Baker³², F Baldaccini^{33,34}, G Ballardin³⁵, S W Ballmer³⁶, J C Barayoga¹, S E Barclay³⁷, B C Barish¹, D Barker³⁸, F Barone^{4,5}, B Barr³⁷, L Barsotti¹², M Barsuglia³¹, D Barta³⁹, J Bartlett³⁸, I Bartos⁴⁰, R Bassiri⁴¹, A Basti^{19,20}, J C Batch³⁸, C Baune¹⁰, V Bavigadda³⁵, M Bazzan^{42,43}, M Bejger⁴⁴, A S Bell³⁷, B K Berger¹, G Bergmann¹⁰, C P L Berry⁴⁵, D Bersanetti^{46,47}, A Bertolini¹¹, J Betzwieser⁷, S Bhagwat³⁶, R Bhandare⁴⁸, I A Bilenko⁴⁹, G Billingsley¹, J Birch⁷, R Birney⁵⁰, S Biscans¹², A Bisht^{10,18}, M Bitossi³⁵, C Biwer³⁶, M A Bizouard²⁴, J K Blackburn¹, C D Blair⁵¹, D G Blair⁵¹, R M Blair³⁸, S Bloemen⁵², O Bock¹⁰, M Boer⁵³, G Bogaert⁵³, C Bogan¹⁰ A Bohe 30 , C Bond 45 , F Bondu 54 , R Bonnand 8 , B A Boom 11 , R Bork 1 , V Boschi 19,20 , S Bose 55,16 , Y Bouffanais 31 , A Bozzi³⁵, C Bradaschia²⁰, P R Brady¹⁷, V B Braginsky*⁴⁹, M Branchesi^{56,57}, J E Brau⁵⁸, T Briant⁵⁹, A Brillet⁵³, M Brinkmann¹⁰, V Brisson²⁴, P Brockill¹⁷, J E Broida⁶⁰, A F Brooks¹, D A Brown³⁶, D D Brown⁴⁵, N M Brown¹², S Brunett¹, C C Buchanan², A Buikema¹², T Bulik⁶¹, H J Bulten^{62,11}, A Buonanno^{30,63}, D Buskulic⁸, C Buy³¹ R L Byer 41 , M Cabero 10 , L Cadonati 64 , G Cagnoli 65,66 , C Cahillane¹, J Calderón Bustillo⁶⁴, T Callister¹, E Calloni^{67,5}, J B Camp⁶⁸, K C Cannon⁶⁹, J Cao⁷⁰, C D Capano¹⁰, E Capocasa³¹, F Carbognani³⁵, S Caride⁷¹, J Casanueva Diaz²⁴, C Casentini^{26,15}, S Caudill¹⁷, M Cavaglià²², F Cavalier²⁴, R Cavalieri³⁵, G Cella²⁰. C B Cepeda¹, L Cerboni Baiardi^{56,57}, G Cerretani^{19,20} E Cesarini^{26,15}, S J Chamberlin⁷², M Chan³⁷, S Chao⁷³ P Charlton⁷⁴, E Chassande-Mottin³¹, B D Cheeseboro⁷⁵,

H Y Chen⁷⁶, Y Chen⁷⁷, C Cheng⁷³, A Chincarini⁴⁷, A Chiummo³⁵, H S Cho⁷⁸, M Cho⁶³, J H Chow²¹, N Christensen⁶⁰, Q Chu⁵¹, S Chua⁵⁹, S Chung⁵¹, G Ciani⁶, F Clara³⁸, J A Clark⁶⁴, F Cleva⁵³, E Coccia^{26,14}, P-F Cohadon⁵⁹, A Colla^{79,29}, C G Collette⁸⁰, L Cominsky⁸¹, M Constancio Jr.¹³, A Conte^{79,29}, L Conti⁴³, D Cook³⁸, T R Corbitt², N Cornish³², A Corsi⁷¹, S Cortese³⁵, C A Costa¹³, M W Coughlin⁶⁰, S B Coughlin⁸², J-P Coulon⁵³, S T Countryman⁴⁰, P Couvares¹, E E Cowan⁶⁴, D M Coward⁵¹, M J Cowart⁷, D C Coyne¹, R Coyne⁷¹, K Craig³⁷, J D E Creighton¹⁷, J Cripe², S G Crowder⁸³, A Cumming³⁷, L Cunningham³⁷, E Cuoco³⁵, T Dal Canton¹⁰, S L Danilishin³⁷, S D'Antonio¹⁵, K Danzmann^{18,10}, N S Darman⁸⁴ A Dasgupta⁸⁵, C F Da Silva Costa⁶, V Dattilo³⁵, I Dave⁴⁸, M Davier²⁴, G S Davies³⁷, E J Daw⁸⁶, R Day³⁵, S De³⁶, D DeBra⁴¹, G Debreczeni³⁹, J Degallaix⁶⁵, M De Laurentis^{67,5}, S Deléglise⁵⁹, W Del Pozzo⁴⁵, T Denker¹⁰, T Dent¹⁰, V Dergachev¹, R De Rosa^{67,5}, R T DeRosa⁷, R DeSalvo⁹, R C Devine⁷⁵, S Dhurandhar¹⁶, M C Díaz⁸⁷, L Di Fiore⁵, M Di Giovanni^{88,89}, T Di Girolamo^{67,5}, A Di Lieto^{19,20}, S Di Pace^{79,29}, I Di Palma^{30,79,29}, A Di Virgilio²⁰, V Dolique⁶⁵, F Donovan¹², K L Dooley²², S Doravari¹⁰, R Douglas³⁷, T P Downes¹⁷, M Drago¹⁰, R W P Drever¹, J C Driggers³⁸, M Ducrot⁸, S E Dwyer³⁸, T B Edo⁸⁶, M C Edwards⁶⁰, A Effler⁷, H-B Eggenstein¹⁰, P Ehrens¹, J Eichholz^{6,1}, S S Eikenberry⁶, W Engels⁷⁷, R C Essick¹², T Etzel¹, M Evans¹², T M Evans⁷, R Everett⁷², M Factourovich⁴⁰. V Fafone^{26,15}, H Fair³⁶, S Fairhurst⁹⁰, X Fan⁷⁰, Q Fang⁵¹ S Farinon⁴⁷, B Farr⁷⁶, W M Farr⁴⁵, M Favata⁹¹, M Fays⁹⁰. H Fehrmann¹⁰, M M Fejer⁴¹, E Fenyvesi⁹², I Ferrante^{19,20}, E C Ferreira¹³, F Ferrini³⁵, F Fidecaro^{19,20}, I Fiori³⁵, D Fiorucci³¹, R P Fisher³⁶, R Flaminio^{65,93}, M Fletcher³⁷, J-D Fournier⁵³, S Frasca^{79,29}, F Frasconi²⁰, Z Frei⁹², A Freise⁴⁵, R Frey⁵⁸, V Frey²⁴, P Fritschel¹², V V Frolov⁷, P Fulda⁶, M Fyffe⁷, H A G Gabbard²², J R Gair⁹⁴, L Gammaitoni³³, S G Gaonkar¹⁶, F Garufi^{67,5}, G Gaur^{95,85}, N Gehrels⁶⁸, G Gemme⁴⁷, P Geng⁸⁷, E Genin³⁵, A Gennai²⁰, J George⁴⁸, L Gergely⁹⁶, V Germain⁸ Abhirup Ghosh⁹⁷, Archisman Ghosh⁹⁷, S Ghosh^{52,11} J A Giaime^{2,7}, K D Giardina⁷, A Giazotto²⁰, K Gill⁹⁸, A Glaefke³⁷, E Goetz³⁸, R Goetz⁶, L Gondan⁹², G González², J M Gonzalez Castro^{19,20}, A Gopakumar⁹⁹, N A Gordon³⁷, M L Gorodetsky⁴⁹, S E Gossan¹, M Gosselin³⁵, R Gouaty⁸, A Grado^{100,5}, C Graef³⁷ P B Graff⁶³, M Granata⁶⁵, A Grant³⁷, S Gras¹², C Gray³⁸, G Greco^{56,57}, A C Green⁴⁵, P Groot⁵², H Grote¹⁰, S Grunewald³⁰, G M Guidi^{56,57}, X Guo⁷⁰, A Gupta¹⁶,

M K Gupta⁸⁵, K E Gushwa¹, E K Gustafson¹, R Gustafson¹⁰¹, J J Hacker²³, B R Hall⁵⁵, E D Hall¹, G Hammond³⁷, M Haney⁹⁹, M M Hanke¹⁰, J Hanks³⁸, M D Hannam⁹⁰, J Hanson⁷, T Hardwick², J Harms^{56,57} G M Harry³, I W Harry³⁰, M J Hart³⁷, M T Hartman⁶, C-J Haster⁴⁵, K Haughian³⁷, A Heidmann⁵⁹, M C Heintze⁷, H Heitmann⁵³, P Hello²⁴, G Hemming³⁵, M Hendry³⁷, I S Heng³⁷, J Hennig³⁷, J Henry¹⁰², A W Heptonstall¹, M Heurs^{10,18}, S Hild³⁷, D Hoak³⁵, D Hofman⁶⁵, K Holt⁷, D E Holz⁷⁶, P Hopkins⁹⁰, J Hough³⁷, E A Houston³⁷, E J Howell⁵¹, Y M Hu¹⁰, S Huang⁷³, E A Huerta¹⁰³, D Huet²⁴, B Hughey⁹⁸, S Husa¹⁰⁴, S H Huttner³⁷, T Huynh-Dinh⁷, N Indik¹⁰, D R Ingram³⁸, R Inta⁷¹ H N Isa³⁷, J-M Isac⁵⁹, M Isi¹, T Isogai¹², B R Iyer⁹⁷, K Izumi³⁸, T Jacqmin⁵⁹, H Jang⁷⁸, K Jani⁶⁴, P Jaranowski¹⁰⁵, S Jawahar¹⁰⁶, L Jian⁵¹. F Jiménez-Forteza¹⁰⁴, W W Johnson², D I Jones²⁷, R Jones³⁷, R J G Jonker¹¹, L Ju⁵¹, Haris K¹⁰⁷, C V Kalaghatgi⁹⁰, V Kalogera⁸², S Kandhasamy²², G Kang⁷⁸, J B Kanner¹, S J Kapadia¹⁰, S Karki⁵⁸, K S Karvinen¹⁰, M Kasprzack^{35,2}, E Katsavounidis¹², W Katzman⁷, S Kaufer¹⁸, T Kaur⁵¹, K Kawabe³⁸, F Kéfélian⁵³, M S Kehl¹⁰⁸, D Keitel¹⁰⁴, D B Kelley³⁶ W Kells¹, R Kennedy⁸⁶, J S Key⁸⁷, F Y Khalili⁴⁹, I Khan¹⁴, S Khan 90 , Z Khan 85 , E A Khazanov 109 , N Kijbunchoo 38 , Chi-Woong Kim 78 , Chunglee Kim 78 , J Kim 110 , K Kim 111 , N Kim⁴¹, W Kim¹¹², Y-M Kim¹¹⁰, S J Kimbrell⁶⁴, E J King¹¹², P J King³⁸, J S Kissel³⁸, B Klein⁸², L Kleybolte²⁸, S Klimenko⁶, S M Koehlenbeck¹⁰, S Koley¹¹, V Kondrashov¹, A Kontos¹², M Korobko²⁸, W Z Korth¹, I Kowalska⁶¹, D B Kozak¹, V Kringel¹⁰, B Krishnan¹⁰. A Królak^{113,114}, C Krueger¹⁸, G Kuehn¹⁰, P Kumar¹⁰⁸, R Kumar⁸⁵, L Kuo⁷³, A Kutynia¹¹³, B D Lackey³⁶, M Landry³⁸, J Lange¹⁰², B Lantz⁴¹, P D Lasky¹¹⁵, M Laxen⁷, A Lazzarini¹, C Lazzaro⁴³, P Leaci^{79,29}, S Leavey³⁷, E O Lebigot^{31,70}, C H Lee¹¹⁰, H K Lee¹¹¹, H M Lee¹¹⁶, K Lee³⁷, A Lenon³⁶, M Leonardi^{88,89}, J R Leong¹⁰, N Leroy²⁴, N Letendre⁸, Y Levin¹¹⁵, J B Lewis¹, T G F Li¹¹⁷, A Libson¹², T B Littenberg¹¹⁸, N A Lockerbie¹⁰⁶, A L Lombardi¹¹⁹, L T London⁹⁰, $J \to Lord^{36}$, $M \to Lorenzini^{14,15}$, $V \to Loriette^{120}$, $M \to Lorenzini^{7}$ G Losurdo⁵⁷, J D Lough^{10,18}, H Lück^{18,10}, A P Lundgren¹⁰, R Lynch¹², Y Ma⁵¹, B Machenschalk¹⁰, M MacInnis¹², D M Macleod², F Magaña-Sandoval³⁶, L Magaña Zertuche³⁶, R M Magee⁵⁵, E Majorana²⁹, I Maksimovic¹²⁰, V Malvezzi^{26,15}, N Man⁵³, V Mandic⁸³, V Mangano 37 , G L Mansell 21 , M Manske 17 , M Mantovani 35 , F Marchesoni 121,34 , F Marion 8 , S Márka 40 , Z Márka 40 , A S Markosyan⁴¹, E Maros¹, F Martelli^{56,57}, L Martellini⁵³,

I W Martin³⁷, D V Martynov¹², J N Marx¹, K Mason¹², A Masserot⁸, T J Massinger³⁶, M Masso-Reid³⁷, S Mastrogiovanni^{79,29}, F Matichard¹², L Matone⁴⁰, N Mavalvala¹², N Mazumder⁵⁵, R McCarthy³⁸, D E McClelland²¹, S McCormick⁷, S C McGuire¹²². G McIntyre¹, J McIver¹, D J McManus²¹, T McRae²¹, S T McWilliams⁷⁵, D Meacher⁷², G D Meadors^{30,10}, J Meidam¹¹, A Melatos⁸⁴, G Mendell³⁸, R A Mercer¹⁷, E L Merilh³⁸, M Merzougui⁵³, S Meshkov¹, C Messenger³⁷. C Messick⁷², R Metzdorff⁵⁹, P M Meyers⁸³, F Mezzani^{29,79}, H Miao⁴⁵, C Michel⁶⁵, H Middleton⁴⁵, E E Mikhailov¹²³, L Milano^{67,5}, A L Miller^{6,79,29}, A Miller⁸², B B Miller⁸², J Miller¹², M Millhouse³², Y Minenkov¹⁵, J Ming³⁰, S Mirshekari¹²⁴, C Mishra⁹⁷, S Mitra¹⁶, V P Mitrofanov⁴⁹, G Mitselmakher⁶, R Mittleman¹², A Moggi²⁰, M Mohan³⁵, S R P Mohapatra¹², M Montani^{56,57}, B C Moore⁹¹, C J Moore¹²⁵, D Moraru³⁸, G Moreno³⁸, S R Morriss⁸⁷, K Mossavi¹⁰, B Mours⁸, C M Mow-Lowry⁴⁵, G Mueller⁶, A W Muir⁹⁰, Arunava Mukherjee⁹⁷, D Mukherjee¹⁷, S Mukherjee⁸⁷, N Mukund¹⁶, A Mullavey⁷, J Munch¹¹², D J Murphy⁴⁰, P G Murray³⁷, A Mytidis⁶, I Nardecchia^{26,15}, L Naticchioni^{79,29}, R K Nayak¹²⁶, K Nedkova¹¹⁹, G Nelemans^{52,11}, T J N Nelson⁷, M Neri^{46,47} A Neunzert¹⁰¹, G Newton³⁷, T T Nguyen²¹, A B Nielsen¹⁰, S Nissanke^{52,11}, A Nitz¹⁰, F Nocera³⁵, D Nolting⁷, M E N Normandin⁸⁷, L K Nuttall³⁶, J Oberling³⁸, E Ochsner¹⁷, J O'Dell¹²⁷, E Oelker¹², G H Ogin¹²⁸, J J Oh¹²⁹, S H Oh¹²⁹, F Ohme⁹⁰, M Oliver¹⁰⁴, P Oppermann¹⁰, Richard J Oram⁷, B O'Reilly⁷, R O'Shaughnessy¹⁰², D J Ottaway¹¹², H Overmier⁷, B J Owen⁷¹, A Pai¹⁰⁷, S A Pai⁴⁸, J R Palamos⁵⁸, O Palashov¹⁰⁹, C Palomba²⁹, A Pal-Singh²⁸, H Pan⁷³, C Pankow⁸², F Pannarale⁹⁰, B C Pant⁴⁸, F Paoletti^{35,20}, A Paoli³⁵, M A Papa^{30,17,10}, H R Paris⁴¹, W Parker⁷, D Pascucci³⁷, A Pasqualetti³⁵, R Passaguieti^{19,20}, D Passuello²⁰, B Patricelli^{19,20}, Z Patrick⁴¹, B L Pearlstone³⁷, M Pedraza¹, R Pedurand^{65,130}, L Pekowsky³⁶, A Pele⁷, S Penn¹³¹, A Perreca¹, L M Perri⁸², M Phelps³⁷, O J Piccinni^{79,29}, M Pichot⁵³, F Piergiovanni^{56,57}, V Pierro⁹, G Pillant³⁵, L Pinard⁶⁵, I M Pinto⁹, M Pitkin³⁷, M Poe¹⁷, R Poggiani^{19,20}, P Popolizio³⁵, A Post¹⁰, J Powell³⁷, J Prasad¹⁶, J Pratt⁹⁸, V Predoi⁹⁰, T Prestegard⁸³, L R Price¹, M Prijatelj^{10,35}, M Principe⁹, S Privitera³⁰, R Prix¹⁰, G A Prodi^{88,89}, L Prokhorov⁴⁹, O Puncken¹⁰, M Punturo³⁴, P Puppo²⁹, M Pürrer³⁰, H Qi¹⁷, J Qin⁵¹, S Qiu¹¹⁵, V Quetschke⁸⁷, E A Quintero¹, R Quitzow-James⁵⁸, F J Raab³⁸, D S Rabeling²¹, H Radkins³⁸, P Raffai⁹², S Raja⁴⁸, C Rajan⁴⁸, M Rakhmanov⁸⁷, P Rapagnani^{79,29},

```
V Raymond<sup>30</sup>, M Razzano<sup>19,20</sup>, V Re<sup>26</sup>, J Read<sup>23</sup>,
C M Reed<sup>38</sup>, T Regimbau<sup>53</sup>, L Rei<sup>47</sup>, S Reid<sup>50</sup>,
D H Reitze^{1,6}, H Rew^{123}, S D Reyes^{36}, F Ricci^{79,29}, K Riles^{101}, M Rizzo^{102}, N A Robertson^{1,37}, R Robie^{37},
F Robinet<sup>24</sup>, A Rocchi<sup>15</sup>, L Rolland<sup>8</sup>, J G Rollins<sup>1</sup>,
V J Roma<sup>58</sup>, J D Romano<sup>87</sup>, R Romano<sup>4,5</sup>, G Romanov<sup>123</sup>,
J H Romie<sup>7</sup>, D Rosińska<sup>132,44</sup>, S Rowan<sup>37</sup>, A Rüdiger<sup>10</sup>,
P Ruggi<sup>35</sup>, K Ryan<sup>38</sup>, S Sachdev<sup>1</sup>, T Sadecki<sup>38</sup>,
L Sadeghian<sup>17</sup>, M Sakellariadou<sup>133</sup>, L Salconi<sup>35</sup>,
M Saleem<sup>107</sup>, F Salemi<sup>10</sup>, A Samajdar<sup>126</sup>, L Sammut<sup>115</sup>,
E J Sanchez<sup>1</sup>, V Sandberg<sup>38</sup>, B Sandeen<sup>82</sup>, J R Sanders<sup>36</sup>,
B Sassolas<sup>65</sup>, B S Sathyaprakash<sup>90</sup>, P R Saulson<sup>36</sup>,
O E S Sauter<sup>101</sup>, R L Savage<sup>38</sup>, A Sawadsky<sup>18</sup>, P Schale<sup>58</sup>,
R Schilling<sup>†10</sup>, J Schmidt<sup>10</sup>, P Schmidt<sup>1,77</sup>, R Schnabel<sup>28</sup>,
R M S Schofield<sup>58</sup>, A Schönbeck<sup>28</sup>, E Schreiber<sup>10</sup>,
D Schuette<sup>10,18</sup>, B F Schutz<sup>90,30</sup>, J Scott<sup>37</sup>, S M Scott<sup>21</sup>.
D Sellers<sup>7</sup>, A S Sengupta<sup>95</sup>, D Sentenac<sup>35</sup>, V Sequino<sup>26,15</sup>,
A Sergeev<sup>109</sup>, Y Setyawati<sup>52,11</sup>, D A Shaddock<sup>21</sup>,
T Shaffer<sup>38</sup>, M S Shahriar<sup>82</sup>, M Shaltev<sup>10</sup>, B Shapiro<sup>41</sup>,
P Shawhan<sup>63</sup>, A Sheperd<sup>17</sup>, D H Shoemaker<sup>12</sup>,
D M Shoemaker<sup>64</sup>, K Siellez<sup>64</sup>, X Siemens<sup>17</sup>,
M Sieniawska<sup>44</sup>, D Sigg<sup>38</sup>, A D Silva<sup>13</sup>, A Singer<sup>1</sup>, L P Singer<sup>68</sup>, A Singh<sup>30,10,18</sup>, R Singh<sup>2</sup>, A Singhal<sup>14</sup>,
A M Sintes<sup>104</sup>, B J J Slagmolen<sup>21</sup>, J R Smith<sup>23</sup>,
N D Smith<sup>1</sup>, R J E Smith<sup>1</sup>, E J Son<sup>129</sup>, B Sorazu<sup>37</sup>,
F Sorrentino<sup>47</sup>, T Souradeep<sup>16</sup>, A K Srivastava<sup>85</sup>,
A Staley<sup>40</sup>, M Steinke<sup>10</sup>, J Steinlechner<sup>37</sup>, S Steinlechner<sup>37</sup>,
D Steinmeyer<sup>10,18</sup>, B C Stephens<sup>17</sup>, R Stone<sup>87</sup>,
K A Strain<sup>37</sup>, N Straniero<sup>65</sup>, G Stratta<sup>56,57</sup>, N A Strauss<sup>60</sup>,
S Strigin<sup>49</sup>, R Sturani<sup>124</sup>, A L Stuver<sup>7</sup>,
T Z Summerscales<sup>134</sup>, L Sun<sup>84</sup>, S Sunil<sup>85</sup>, P J Sutton<sup>90</sup>,
B L Swinkels<sup>35</sup>, M J Szczepańczyk<sup>98</sup>, M Tacca<sup>31</sup>,
D Talukder<sup>58</sup>, D B Tanner<sup>6</sup>, M Tápai<sup>96</sup>, S P Tarabrin<sup>10</sup>,
A Taracchini<sup>30</sup>, R Taylor<sup>1</sup>, T Theeg<sup>10</sup>,
M P Thirugnanasambandam<sup>1</sup>, E G Thomas<sup>45</sup>, M Thomas<sup>7</sup>,
P Thomas<sup>38</sup>, K A Thorne<sup>7</sup>, E Thrane<sup>115</sup>, S Tiwari<sup>14,89</sup>,
V Tiwari<sup>90</sup>, K V Tokmakov<sup>106</sup>, K Toland<sup>37</sup>, C Tomlinson<sup>86</sup>,
M Tonelli<sup>19,20</sup>, Z Tornasi<sup>37</sup>, C V Torres<sup>‡87</sup>, C I Torrie<sup>1</sup>,
D Töyrä<sup>45</sup>, F Travasso<sup>33,34</sup>, G Traylor<sup>7</sup>, D Trifirò<sup>22</sup>,
M C Tringali<sup>88,89</sup>, L Trozzo<sup>135,20</sup>, M Tse<sup>12</sup>, M Turconi<sup>53</sup>,
D Tuyenbayev<sup>87</sup>, D Ugolini<sup>136</sup>, C S Unnikrishnan<sup>99</sup>,
A L Urban<sup>17</sup>, S A Usman<sup>36</sup>, H Vahlbruch<sup>18</sup>, G Vajente<sup>1</sup>,
G Valdes<sup>87</sup>, N van Bakel<sup>11</sup>, M van Beuzekom<sup>11</sup>,
J F J van den Brand<sup>62,11</sup>, C Van Den Broeck<sup>11</sup>,
D C Vander-Hyde<sup>36</sup>, L van der Schaaf<sup>11</sup>,
J V van Heijningen<sup>11</sup>, A A van Veggel<sup>37</sup>, M Vardaro<sup>42,43</sup>,
S Vass<sup>1</sup>, M Vasúth<sup>39</sup>, R Vaulin<sup>12</sup>, A Vecchio<sup>45</sup>,
G Vedovato<sup>43</sup>, J Veitch<sup>45</sup>, P J Veitch<sup>112</sup>, K Venkateswara<sup>137</sup>,
D Verkindt<sup>8</sup>, F Vetrano<sup>56,57</sup>, A Viceré<sup>56,57</sup>, S Vinciguerra<sup>45</sup>,
```

```
D J Vine<sup>50</sup>, J-Y Vinet<sup>53</sup>, S Vitale<sup>12</sup>, T Vo<sup>36</sup>, H Vocca<sup>33,34</sup>,
C Vorvick<sup>38</sup>, D V Voss<sup>6</sup>, W D Vousden<sup>45</sup>,
S P Vyatchanin^{49}, A R Wade^{21}, L E Wade^{138}, M Wade^{138}, M Walker^2, L Wallace^1, S Walsh^{30,10}, G Wang^{14,57},
H Wang<sup>45</sup>, M Wang<sup>45</sup>, X Wang<sup>70</sup>, Y Wang<sup>51</sup>, R L Ward<sup>21</sup>, J Warner<sup>38</sup>, M Was<sup>8</sup>, B Weaver<sup>38</sup>, L-W Wei<sup>53</sup>,
M Weinert<sup>10</sup>, A J Weinstein<sup>1</sup>, R Weiss<sup>12</sup>, L Wen<sup>51</sup>,
P Weßels<sup>10</sup>, T Westphal<sup>10</sup>, K Wette<sup>10</sup>, J T Whelan<sup>102</sup>,
B F Whiting<sup>6</sup>, R D Williams<sup>1</sup>, A R Williamson<sup>90</sup>,
J L Willis<sup>139</sup>, B Willke<sup>18,10</sup>, M H Wimmer<sup>10,18</sup>,
W Winkler<sup>10</sup>, C C Wipf<sup>1</sup>, H Wittel<sup>10,18</sup>, G Woan<sup>37</sup>, J Woehler<sup>10</sup>, J Worden<sup>38</sup>, J L Wright<sup>37</sup>, D S Wu<sup>10</sup>, G Wu<sup>7</sup>,
J Yablon<sup>82</sup>, W Yam<sup>12</sup>, H Yamamoto<sup>1</sup>, C C Yancey<sup>63</sup>,
H Yu<sup>12</sup>, M Yvert<sup>8</sup>, A Zadrożny<sup>113</sup>, L Zangrando<sup>43</sup>,
M Zanolin^{98}, J-P Zendri^{43}, M Zevin^{82}, L Zhang^{1}, M Zhang^{123}, Y Zhang^{102}, C Zhao^{51}, M Zhou^{82}, Z Zhou^{82},
X J Zhu<sup>51</sup>, M E Zucker<sup>1,12</sup>, S E Zuraw<sup>119</sup>, and J Zweizig<sup>1</sup>
(LIGO Scientific Collaboration and Virgo Collaboration)
*Deceased, March 2016. †Deceased, May 2015. ‡Deceased, March 2015.
<sup>1</sup>LIGO, California Institute of Technology, Pasadena, CA 91125, USA
<sup>2</sup>Louisiana State University, Baton Rouge, LA 70803, USA
<sup>3</sup>American University, Washington, D.C. 20016, USA
<sup>4</sup>Università di Salerno, Fisciano, I-84084 Salerno, Italy
<sup>5</sup>INFN, Sezione di Napoli, Complesso Universitario di Monte S.Angelo, I-80126
Napoli, Italy
^6\mathrm{University} of Florida, Gainesville, FL 32611, USA
<sup>7</sup>LIGO Livingston Observatory, Livingston, LA 70754, USA
<sup>8</sup>Laboratoire d'Annecy-le-Vieux de Physique des Particules (LAPP), Université
Savoie Mont Blanc, CNRS/IN2P3, F-74941 Annecy-le-Vieux, France
<sup>9</sup>University of Sannio at Benevento, I-82100 Benevento, Italy and INFN, Sezione
di Napoli, I-80100 Napoli, Italy
<sup>10</sup>Albert-Einstein-Institut, Max-Planck-Institut für Gravitationsphysik, D-30167
Hannover, Germany
<sup>11</sup>Nikhef, Science Park, 1098 XG Amsterdam, The Netherlands
<sup>12</sup>LIGO, Massachusetts Institute of Technology, Cambridge, MA 02139, USA
^{13}Instituto Nacional de Pesquisas Espaciais, 12227-010 São José dos Campos,
São Paulo, Brazil
<sup>14</sup>INFN, Gran Sasso Science Institute, I-67100 L'Aquila, Italy
<sup>15</sup>INFN, Sezione di Roma Tor Vergata, I-00133 Roma, Italy
<sup>16</sup>Inter-University Centre for Astronomy and Astrophysics, Pune 411007, India
^{17} \mathrm{University} of Wisconsin-Milwaukee, Milwaukee, WI 53201, USA
<sup>18</sup>Leibniz Universität Hannover, D-30167 Hannover, Germany
^{19} \mathrm{Universit\grave{a}} di Pisa, I-56127 Pisa, Italy
<sup>20</sup>INFN, Sezione di Pisa, I-56127 Pisa, Italy
<sup>21</sup>Australian National University, Canberra, Australian Capital Territory 0200,
<sup>22</sup>The University of Mississippi, University, MS 38677, USA
^{23}California State University Fullerton, Fullerton, CA 92831, USA
<sup>24</sup>LAL, Univ. Paris-Sud, CNRS/IN2P3, Université Paris-Saclay, Orsay, France
^{25}\mathrm{Chennai} Mathematical Institute, Chennai 603103, India
^{26} \mathrm{Universit\grave{a}} di Roma Tor Vergata, I-00133 Roma, Italy
^{\rm 27} \rm University of Southampton, Southampton SO17 1BJ, United Kingdom
<sup>28</sup>Universität Hamburg, D-22761 Hamburg, Germany
<sup>29</sup>INFN, Sezione di Roma, I-00185 Roma, Italy
```

 $^{30} \mathrm{Albert\text{-}Einstein\text{-}Institut},$ Max-Planck-Institut für Gravitationsphysik, D-14476

Potsdam-Golm, Germany

```
<sup>31</sup>APC, AstroParticule et Cosmologie, Université Paris Diderot, CNRS/IN2P3,
CEA/Irfu, Observatoire de Paris, Sorbonne Paris Cité, F-75205 Paris Cedex 13,
<sup>32</sup>Montana State University, Bozeman, MT 59717, USA
<sup>33</sup>Università di Perugia, I-06123 Perugia, Italy
<sup>34</sup>INFN, Sezione di Perugia, I-06123 Perugia, Italy
<sup>35</sup>European Gravitational Observatory (EGO), I-56021 Cascina, Pisa, Italy
<sup>36</sup>Syracuse University, Syracuse, NY 13244, USA
<sup>37</sup>SUPA, University of Glasgow, Glasgow G12 8QQ, United Kingdom
<sup>38</sup>LIGO Hanford Observatory, Richland, WA 99352, USA
^{39}\mathrm{Wigner}RCP, RMKI, H-1121 Budapest, Konkoly Thege Miklós út 29-33,
Hungary
<sup>40</sup>Columbia University, New York, NY 10027, USA
<sup>41</sup>Stanford University, Stanford, CA 94305, USA
<sup>42</sup>Università di Padova, Dipartimento di Fisica e Astronomia, I-35131 Padova,
<sup>43</sup>INFN, Sezione di Padova, I-35131 Padova, Italy
<sup>44</sup>CAMK-PAN, 00-716 Warsaw, Poland
^{\rm 45}{\rm University} of Birmingham, Birmingham B15 2TT, United Kingdom
<sup>46</sup>Università degli Studi di Genova, I-16146 Genova, Italy
<sup>47</sup>INFN, Sezione di Genova, I-16146 Genova, Italy
<sup>48</sup>RRCAT, Indore MP 452013, India
<sup>49</sup>Faculty of Physics, Lomonosov Moscow State University, Moscow 119991,
Russia
<sup>50</sup>SUPA, University of the West of Scotland, Paisley PA1 2BE, United Kingdom
<sup>51</sup>University of Western Australia, Crawley, Western Australia 6009, Australia
<sup>52</sup>Department of Astrophysics/IMAPP, Radboud University Nijmegen, P.O. Box
9010, 6500 GL Nijmegen, The Netherlands
<sup>53</sup>Artemis, Université Côte d'Azur, CNRS, Observatoire Côte d'Azur, CS 34229,
Nice cedex 4, France
<sup>54</sup>Institut de Physique de Rennes, CNRS, Université de Rennes 1, F-35042
Rennes, France
<sup>55</sup>Washington State University, Pullman, WA 99164, USA
<sup>56</sup>Università degli Studi di Urbino "Carlo Bo," I-61029 Urbino, Italy
<sup>57</sup>INFN, Sezione di Firenze, I-50019 Sesto Fiorentino, Firenze, Italy
<sup>58</sup>University of Oregon, Eugene, OR 97403, USA
<sup>59</sup>Laboratoire Kastler Brossel, UPMC-Sorbonne Universités, CNRS, ENS-PSL
Research University, Collège de France, F-75005 Paris, France
<sup>60</sup>Carleton College, Northfield, MN 55057, USA
^{61} \mathrm{Astronomical} Öbservatory Warsaw University, 00-478 Warsaw, Poland
<sup>62</sup>VU University Amsterdam, 1081 HV Amsterdam, The Netherlands
<sup>63</sup>University of Maryland, College Park, MD 20742, USA
^{64}Center for Relativistic Astrophysics and School of Physics, Georgia Institute
of Technology, Atlanta, GA 30332, USA
<sup>65</sup>Laboratoire des Matériaux Avancés (LMA), CNRS/IN2P3, F-69622
Villeurbanne, France
<sup>66</sup>Université Claude Bernard Lyon 1, F-69622 Villeurbanne, France
^{67} \mathrm{Universit\grave{a}} di Napoli "Federico II," Complesso Universitario di Monte
S.Angelo, I-80126 Napoli, Italy
<sup>68</sup>NASA/Goddard Space Flight Center, Greenbelt, MD 20771, USA
<sup>69</sup>RESCEU, University of Tokyo, Tokyo, 113-0033, Japan.
<sup>70</sup>Tsinghua University, Beijing 100084, China
<sup>71</sup>Texas Tech University, Lubbock, TX 79409, USA
<sup>72</sup>The Pennsylvania State University, University Park, PA 16802, USA
<sup>73</sup>National Tsing Hua University, Hsinchu City, 30013 Taiwan, Republic of
```

⁷⁴Charles Sturt University, Wagga Wagga, New South Wales 2678, Australia

West Virginia University, Morgantown, WV 26506, USA
 University of Chicago, Chicago, IL 60637, USA
 Caltech CaRT, Pasadena, CA 91125, USA

```
<sup>78</sup>Korea Institute of Science and Technology Information, Daejeon 305-806,
<sup>79</sup>Università di Roma "La Sapienza," I-00185 Roma, Italy
<sup>80</sup>University of Brussels, Brussels 1050, Belgium
81 Sonoma State University, Rohnert Park, CA 94928, USA
<sup>82</sup>Center for Interdisciplinary Exploration & Research in Astrophysics (CIERA),
Northwestern University, Evanston, IL 60208, USA
<sup>83</sup>University of Minnesota, Minneapolis, MN 55455, USA
<sup>84</sup>The University of Melbourne, Parkville, Victoria 3010, Australia
<sup>85</sup>Institute for Plasma Research, Bhat, Gandhinagar 382428, India
^{86}The University of Sheffield, Sheffield S10 2TN, United Kingdom
<sup>87</sup>The University of Texas Rio Grande Valley, Brownsville, TX 78520, USA
88 Università di Trento, Dipartimento di Fisica, I-38123 Povo, Trento, Italy
<sup>89</sup>INFN, Trento Institute for Fundamental Physics and Applications, I-38123
Povo, Trento, Italy
<sup>90</sup>Cardiff University, Cardiff CF24 3AA, United Kingdom
<sup>91</sup>Montclair State University, Montclair, NJ 07043, USA
<sup>92</sup>MTA Eötvös University, "Lendulet" Astrophysics Research Group, Budapest
1117, Hungary
<sup>93</sup>National Astronomical Observatory of Japan, 2-21-1 Osawa, Mitaka, Tokyo
181-8588, Japan
<sup>94</sup>School of Mathematics, University of Edinburgh, Edinburgh EH9 3FD, United
^{95} {\rm Indian} Institute of Technology, Gandhinagar Ahmedabad Gujarat 382424,
India
<sup>96</sup>University of Szeged, Dóm tér 9, Szeged 6720, Hungary
<sup>97</sup>International Centre for Theoretical Sciences, Tata Institute of Fundamental
Research, Bangalore 560012, India
<sup>98</sup>Embry-Riddle Aeronautical University, Prescott, AZ 86301, USA
<sup>99</sup>Tata Institute of Fundamental Research, Mumbai 400005, India
^{100}\mbox{INAF},Osservatorio Astronomico di Capodimonte, I-80131, Napoli, Italy
<sup>101</sup>University of Michigan, Ann Arbor, MI 48109, USA
<sup>102</sup>Rochester Institute of Technology, Rochester, NY 14623, USA
<sup>103</sup>NCSA, University of Illinois at Urbana-Champaign, Urbana, Illinois 61801,
<sup>104</sup>Universitat de les Illes Balears, IAC3—IEEC, E-07122 Palma de Mallorca,
Spain
<sup>105</sup>University of Białystok, 15-424 Białystok, Poland
^{106}\mathrm{SUPA}, University of Strathclyde, Glasgow G1 1XQ, United Kingdom
^{107} \rm IISER\text{-}TVM, CET Campus, Trivandrum Kerala 695016, India
<sup>108</sup>Canadian Institute for Theoretical Astrophysics, University of Toronto,
Toronto, Ontario M5S 3H8, Canada
<sup>109</sup>Institute of Applied Physics, Nizhny Novgorod, 603950, Russia
<sup>110</sup>Pusan National University, Busan 609-735, Korea
^{111}{\rm Hanyang} University, Seoul 133-791, Korea
<sup>112</sup>University of Adelaide, Adelaide, South Australia 5005, Australia
<sup>113</sup>NCBJ, 05-400 Świerk-Otwock, Poland
^{114}\mathrm{IM}\text{-}\mathrm{PAN},\,00\text{-}956Warsaw, Poland
<sup>115</sup>Monash University, Victoria 3800, Australia
^{116} \mathrm{Seoul}National University, Seoul 151-742, Korea
<sup>117</sup>The Chinese University of Hong Kong, Shatin, NT, Hong Kong
<sup>118</sup>University of Alabama in Huntsville, Huntsville, AL 35899, USA
<sup>119</sup>University of Massachusetts-Amherst, Amherst, MA 01003, USA
^{120}\mathrm{ESPCI},\,\mathrm{\check{C}NRS},\,\mathrm{F}\text{-}75005 Paris, France
<sup>121</sup>Università di Camerino, Dipartimento di Fisica, I-62032 Camerino, Italy
<sup>122</sup>Southern University and A&M College, Baton Rouge, LA 70813, USA
^{123}\mathrm{College} of William and Mary, Williamsburg, VA 23187, USA
<sup>124</sup>Instituto de Física Teórica, University Estadual Paulista/ICTP South
American Institute for Fundamental Research, São Paulo SP 01140-070, Brazil
<sup>125</sup>University of Cambridge, Cambridge CB2 1TN, United Kingdom
<sup>126</sup>IISER-Kolkata, Mohanpur, West Bengal 741252, India
```

- $^{127}\mathrm{Rutherford}$ Appleton Laboratory, HSIC, Chilton, Didcot, Oxon OX11 0QX, United Kingdom
- ¹²⁸Whitman College, 345 Boyer Avenue, Walla Walla, WA 99362 USA
- $^{129}\mathrm{National}$ Institute for Mathematical Sciences, Daejeon 305-390, Korea
- $^{130} \mathrm{Universit\acute{e}}$ de Lyon, F-69361 Lyon, France
- ¹³¹Hobart and William Smith Colleges, Geneva, NY 14456, USA
- 132 Janusz Gil Institute of Astronomy, University of Zielona Góra, 65-265 Zielona Góra, Poland
- $^{133}\mathrm{King}$'s College London, University of London, London WC2R 2LS, United Kingdom
- ¹³⁴Andrews University, Berrien Springs, MI 49104, USA
- $^{135} \mathrm{Universit\grave{a}}$ di Siena, I-53100 Siena, Italy
- ¹³⁶Trinity University, San Antonio, TX 78212, USA
- $^{137}\mathrm{University}$ of Washington, Seattle, WA 98195, USA
- ¹³⁸Kenyon College, Gambier, OH 43022, USA
- $^{139}\mathrm{Abilene}$ Christian University, Abilene, TX 79699, USA

Abstract.

The first observing run of Advanced LIGO spanned 4 months, from September 12, 2015 to January 19, 2016, during which gravitational waves were directly detected from two binary black hole systems, namely GW150914 and GW151226. Confident detection of gravitational waves requires an understanding of instrumental transients and artifacts that can reduce the sensitivity of a search. Studies of the quality of the detector data yield insights into the cause of instrumental artifacts and data quality vetoes specific to a search are produced to mitigate the effects of problematic data. In this paper, the systematic removal of noisy data from analysis time is shown to improve the sensitivity of searches for compact binary coalescences. The output of the PyCBC pipeline, which is a python-based code package used to search for gravitational wave signals from compact binary coalescences, is used as a metric for improvement. $\mathrm{GW}150914\ \mathrm{was}$ a loud enough signal that removing noisy data did not improve its significance. However, the removal of data with excess noise decreased the false alarm rate of GW151226 by more than two orders of magnitude, from 1 in 770 years to less than 1 in 186000 years.

1. Introduction

The Advanced Laser Interferometer Gravitational-Wave Observatory (aLIGO) is comprised of two dual-recycled Michelson interferometers [1] located in Livingston, LA (L1) and Hanford, WA (H1). A gravitational wave passing through a LIGO interferometer will induce a strain on spacetime, stretching and squeezing the 4 km arms and generating an interferometric signal at the antisymmetric port of the beamsplitter.

Advanced LIGO's first observing run (O1) lasted from September 12, 2015 to January 19, 2016. A primary goal of this observing run was the detection of gravitational waves from compact binary coalescences (CBC) [2]. This goal was achieved with the detections of GW150914 and GW151226, both signals from binary black hole systems, which mark the first direct detections of gravitational waves [3, 4]. These detections were part of a broader search for CBC signals carried out by multiple search pipelines during O1 [5, 6, 7, 8, 9, 10] and searches for unmodeled transients [11, 12, 13, 14].

Searching for gravitational waves requires an understanding of instrumental features and artifacts that can adversely affect the output of a gravitational wave search pipeline. Throughout the observing run, noisy data were identified in the form of data quality (DQ) vetoes to ensure that the analysis pipelines did not analyze data known to be contaminated with excess noise [15]. These vetoes are discussed further in Section 4. This study measures the effects of removing data with excess noise on the output of PyCBC [9, 5, 10], a python-based pipeline used to search for CBC signals. Section 3 contains a brief description of the PyCBC search pipeline and its internal DQ features.

Section 2 outlines the data selection and noise characterization processes. The DQ vetoes that are generated in the noise characterization process are described in Section 4. The methodology of this study is discussed in Section 5. Section 8 describes the limiting noise sources for the PyCBC search. This paper focuses on two specific subsets of the O1 data set. The first data set, from September 12 - October 20, 2015, was used for background estimation for GW150914. This data set is discussed in Section 6. The second data set, from December 3, 2015 - January 19, 2016, was used for background estimation for GW151226. This data set is discussed in Section 7.

2. Data Selection

The gravitational wave strain data measured at the output of the detectors are typically non-stationary and non-Gaussian and contain transient noise artifacts of varying durations. The longer duration non-stationary data can affect the overall sensitivity of the search, but they do not result in loud background events as they occur on a time-scale that is longer than any CBC waveform. The transient noise artifacts, however, can reduce the sensitivity of CBC searches by producing loud background events.

Data quality studies must be performed to search for causes of transients in the data that generate loud events in a gravitational wave search. If the source of noise is identified, a veto is generated to flag times when transient noise makes the data unsuitable for analysis. Section 4 describes DQ vetoes that are used to indicate when the detector data are known to have excess noise [16, 17, 15, 18]. The exception to this process is gating [5], which is a feature internal to the CBC searches. This gating

uses a window function to remove times containing large transients from the input data stream.

3. The PyCBC search pipeline

The PyCBC pipeline is designed to search for gravitational wave transients from CBCs [5]. It employs a matched filter algorithm, which correlates expected CBC waveforms with detector data and outputs a ranking statistic, the signal-to-noise ratio (SNR). If the ranking statistic exceeds a specified threshold, an event, or "trigger", is generated. The SNR of each trigger is weighted based on a signal consistency test [19], resulting in a refined ranking statistic called re-weighted SNR. Section 3.1 discusses this signal consistency test further.

To perform this search, the matched filter algorithm needs to know what to search for. A collection of model CBC waveforms is generated before the analysis [20, 21]. Each of these waveforms is called a template and the full collection of waveforms is referred to as the template bank. This template bank is constructed to span the astrophysical parameter space included in the search [22]. Each waveform is defined by the mass and spin of each compact object in the binary system. It is often convenient to combine the effects of each object's spin into one parameter called effective spin χ_{eff} , which is the mass-weighted spin of the system [7]. The mass of the binary system is often represented by the chirp mass \mathcal{M} [23], which is used to parameterize gravitational wave signals in general relativity.

The search algorithm is run separately at each detector and a set of single detector triggers is generated. The two sets of single detector triggers are then compared to search for any events that were recorded within a 15 ms coincidence window, which reflects the travel time of a gravitational wave between the detectors and allows for uncertainty in the arrival time of a signal [5]. Any triggers that are found in coincidence with the same source parameters in both detectors represent potential gravitational wave signals and are referred to as foreground events. Some of these foreground events will be chance coincidences between noise in each detector, which is expected given the number of events in each data set.

To determine the statistical significance of foreground events, a background distribution is generated using a time shift technique [5]. The statistical significance of any candidate gravitational wave is then quantified by calculating the rate of background events from detector noise that are at least as loud as the candidate event. This statistic is called the false alarm rate (FAR). Any loud triggers that appear as the result of instrumental transients will extend the background distribution and the influence the measured false alarm rate. The purpose of the DQ effort as a whole is thus two-fold: to ensure that the search is using representative detector data in the background noise estimation and to suppress the rate of loud events that will pollute both the background and the foreground distributions.

3.1. χ^2 signal consistency test

A further layer of effective DQ that is internal to the PyCBC pipeline is the application of the χ^2 signal consistency test [19]. The SNR produced by the matched filter is an integral in the frequency domain. The χ^2 test divides each CBC waveform into frequency bins of equal power, checking that the SNR is distributed as a function of frequency as expected from an actual CBC signal. Each trigger that comes out of the

matched filter search is down-weighted based on the results of the χ^2 test. This is folded into a new ranking statistic for CBC triggers, which is called re-weighted SNR and is denoted by $\hat{\rho}$. The ranking statistic for coincident events in the PyCBC search is the network re-weighted SNR, $\hat{\rho}_c$, which is the quadrature sum of the re-weighted SNR from each detector. Since a real signal has a power distribution that matches the template waveform, it will not be down-weighted by the χ^2 test; the SNR and the re-weighted SNR will be the same.

This test is extremely powerful, as shown in Figure 1, which shows the distribution of single detector PyCBC triggers generated from September 12 to October 20, 2015. Figure 1a shows the distribution of triggers in SNR. The extensive tail of triggers with high SNR, which extends beyond SNR 100, is down-weighted in the re-weighted SNR distribution, leaving behind a tail that extends to $\hat{\rho} \approx 10.5$ as seen in Figure 1b. This re-weighted SNR tail represents the loudest single detector background triggers in the CBC search. Investigating this set of loudest background triggers guides DQ efforts in defining the current limiting noise sources to the CBC search.

4. Data quality vetoes

As seen in Figure 1, the χ^2 test is a powerful tool, but there is still a considerable tail in the single detector trigger distribution that will limit the attainable false alarm rate of the PyCBC search. This tail is often caused by transient instrumental noise. If these noise sources can be linked to a systematic instrumental cause or a period of highly irregular instrumental performance, they can be flagged and removed from the analysis in the form of a DQ veto.

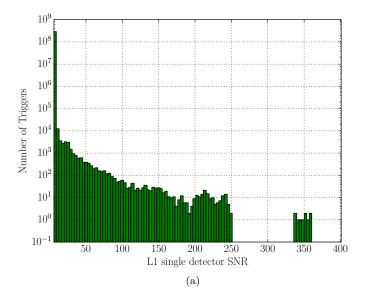
DQ vetoes are produced for all analysis time based on systematic instrumental conditions without any regard for the presence of gravitational wave signals. All data are treated equally; the removal of data with excess noise has the ability to remove real gravitational wave signals as well as background events. Further details on DQ vetoes applied in the first observing run are available in a paper detailing the transient noise in the detectors at the time of GW150914 [15].

5. Measuring the Effects of Data Quality Vetoes

To test the effects of DQ vetoes, the PyCBC search pipeline was run with and without applying vetoes. The only vetoes that were used in all runs are those that indicate that the data were not properly calibrated, that a data dropout occurred, or that there were test signals being injected into the detectors. Gating is internal to the search pipeline and was applied in all of the analyses. Two methods were used to understand the effects of applying vetoes. The first, described in Section 5.1, considers the average sensitivity of the search pipeline to gravitational wave signals. The second, described in Section 5.2, compares the measured search backgrounds and the false alarm rates of recovered gravitational wave signals.

5.1. Measuring search sensitivity

The metric used to measure the sensitivity of the search pipeline is sensitive volume. Sensitive volume is measured by injecting simulated gravitational wave signals into the data and attempting to recover them using the search [5]. The ability of the



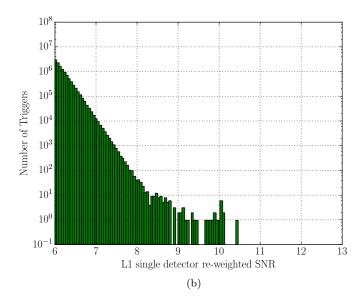


Figure 1: Histograms of single detector PyCBC triggers from the Livingston (L1) detector. These triggers were generated using data from September 12 to October 20, 2015. These histograms contain triggers from the entire template bank, but exclude any triggers found in coincidence between the two detectors. (1a) A histogram of single detector triggers in SNR. The tail of this distribution extends beyond SNR = 100. (1b) A histogram of single detector triggers in re-weighted SNR. The chi-squared test down-weights the long tail of SNR triggers in the re-weighted SNR distribution. The triggers found using only the Hanford detector have a similar distribution.

pipeline to recover signals at a given false alarm rate is then measured by analyzing the number of missed and recovered injections.

In addition to the sensitive volume, the amount of time used in the analysis must be considered when removing noisy data. If a search is rejecting too much data, it will miss the opportunity to detect signals. To address this, the sensitive volume of the search is multiplied by the amount of analysis time to create a new metric called VT. If time is removed from an analysis, the sensitive volume of the search must increase to make up for the shorter analyzed time.

The sensitivity of a search varies as a function of how significant candidate gravitational wave events are. The VT ratios are therefore calculated at both the 1 per 100 year and the 1 per 1000 year levels. These significance levels are expressed as inverse false alarm rates (IFAR).

5.2. Comparing search backgrounds

In the first observing run, the bank of CBC waveform templates used in the PyCBC search was divided into three bins [22]. The significance of any candidate gravitational wave found in coincidence between the two detectors is calculated relative to the background in its bin. Waveforms with different parameters will respond to instrumental transients in different ways. This binning is performed so that any foreground triggers are compared to a background generated from similar waveforms. As such, the effects of removing data from the PyCBC search are variable depending on which bin is considered. The actual gravitational wave signals discovered in the PyCBC search, GW150914 and GW151226, were part of a full search that was broken into 3 bins but reported as a single table of results. Because of this, their reported false alarm rates include a trials factor of 3. The background distributions shown in Sections 6 and 7 were measured on a bin-by-bin basis, so the cumulative trigger rates have not been divided by 3.

The first bin is called the binary neutron star (BNS) bin and contains all waveforms with $\mathcal{M} < 1.74$. The second bin is the edge bin, which is defined based on the peak frequency $f_{\rm peak}$ of each CBC waveform. These waveforms are typically shorter in duration than binary neutron star waveforms and are comprised of both binary black hole (BBH) and neutron star-black hole (NSBH) binary waveforms. Waveforms in the edge bin typically have high masses and negative $\chi_{\rm eff}$. In this analysis, the edge bin contained waveforms with $f_{\rm peak} < 100$ Hz. The third bin is the bulk bin, which contains all remaining waveforms needed to span the parameter space of the search. This contains BBH and NSBH waveforms with a variety of mass ratios and spins.

6. Analysis containing GW150914

The analysis containing GW150914 lasted from September 12 - October 20, 2015 and contained a total of 18.2 days of coincident detector data. Of this 18.2 days, 7.7% was considered unfit for astrophysical analysis and was removed from the data set.

6.1. Search sensitivity

To measure the effects of DQ vetoes on the sensitivity of the search, the analysis containing GW150914 was performed with and without applying data quality vetoes.

The resulting measurements of VT were divided to calculate a VT ratio.

Figure 2 shows the change in VT when vetoes are applied for two values of IFAR and several chirp mass bins. The lowest chirp mass bin contains BNS signals and does not show any improvement in sensitivity when DQ vetoes are applied. This is discussed further in section 6.2. The higher chirp mass bins show an improvement in search sensitivity for both values of IFAR.

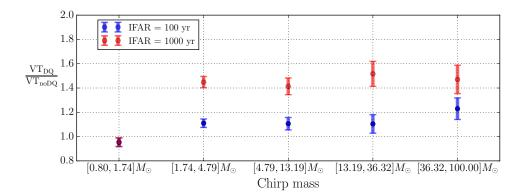


Figure 2: The change in search sensitivity when DQ vetoes are applied for the analysis containing GW150914. The error bars show the 1 σ error from each VT calculation combined in quadrature. The lowest chirp mass bin, which contains BNS signals, does not show any improvement in sensitivity. For marginally significant signals at IFAR = 100, the measured value of VT increases by 3-32% in higher chirp mass bins. For highly significant signals at IFAR = 1000, the measured value of VT increases by 34-62% in higher chirp mass bins.

6.2. BNS bin

Binary neutron star systems have the longest waveforms used in the search pipelines. Since these signals spend $\sim 10-100$ seconds in LIGO's sensitive band, the χ^2 test is effective at discriminating between binary neutron star signals and transient noise, which have a duration of ~ 1 second. The effectiveness of the χ^2 test is demonstrated in Figure 3, which shows the distribution of single detector triggers in SNR and reweighted SNR. The tail of high SNR triggers is down-weighted, resulting in a reweighted SNR distribution that extends to $\hat{\rho} \approx 8.3$.

Figure 4 shows the background distribution of the BNS bin in the PyCBC search for the analysis containing GW150914. As expected, since waveforms in the BNS bin are not as susceptible to instrumental transients, the background distribution does not change significantly when noisy data are removed from the analysis.

6.3. Bulk bin

Figure 5 shows the background distribution in the bulk bin for the analysis containing GW150914. If noisy data are not removed from the analysis, there is a shoulder in the distribution that extends to $\hat{\rho}_c = 14$, which limits the sensitivity of the search in the region where $11 < \hat{\rho}_c < 14$.

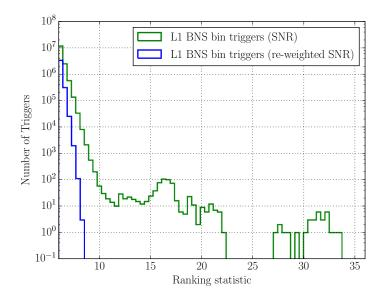


Figure 3: Histograms of Livingston (L1) single detector triggers found in the BNS bin. The green curve shows the distribution of BNS bin triggers in SNR and the blue curve shows the distribution of BNS bin triggers in re-weighted SNR. The tail of high SNR triggers have all been down-weighted by the χ^2 test, leaving behind a re-weighted SNR distribution that has a shoulder at just over $\hat{\rho} = 8$. The total number of triggers in each histogram is different, which is an artifact of the χ^2 test down-weighting some triggers so severely that they appear at $\hat{\rho} < 6$.

6.3.1. LVT151012 The second most significant trigger in the analysis containing GW150914 was LVT151012, recorded on October 12, 2015 [22, 24]. This trigger was recovered in the bulk bin with $\hat{\rho}_c = 9.75$ and a false alarm rate of 0.33 yr⁻¹. This is not significant enough to be claimed as a confident detection. The false alarm rate decreases by a factor of 2.1 when DQ vetoes are applied, as shown in Table 1.

Analysis configuration	False alarm rate (yr^{-1})
All vetoes applied	0.33
No vetoes applied	0.69

Table 1: Table of bulk bin false alarm rates for LVT151012.

6.4. Edge bin

Figure 6 shows the background distribution in the edge bin for the analysis containing GW150914. There is a visible separation between the two curves that increases for larger values of $\hat{\rho}_c$, indicating that the ability of the search pipeline to make confident detections is diminished in this region.

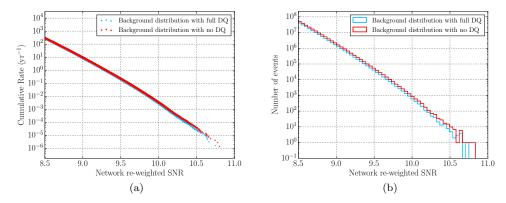


Figure 4: The background distribution in the BNS bin before and after applying data DQ vetoes. (4a) The cumulative rate of background triggers in the BNS bin as a function of re-weighted SNR. (4b) A histogram of background triggers in the BNS bin. The red traces indicate the distribution of background triggers without noisy data removed, the cyan traces indicate the distribution of background triggers with all DQ vetoes applied. The BNS bin shows no significant improvement in cumulative rate.

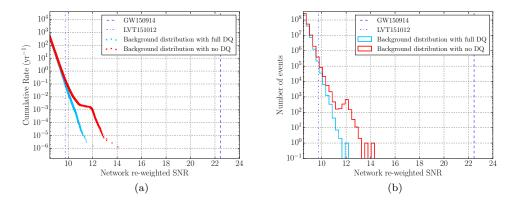


Figure 5: The background distribution in the bulk bin before and after applying DQ vetoes. (5a) The cumulative rate of background triggers in the bulk bin as a function of re-weighted SNR. (5b) A histogram of background triggers in the bulk bin. The red traces indicate the distribution of background triggers without noisy data removed and the cyan traces indicate the distribution of background triggers with all DQ vetoes applied. When vetoes are not applied, there is a shoulder in the distribution that limits the sensitivity of the search. The dash-dotted line indicates the network re-weighted SNR of LVT151012. The dashed line indicates the network re-weighted SNR of GW150914, which is the loudest event in this bin for both configurations.

6.4.1. GW150914 The gravitational wave signal GW150914 was detected on September 14, 2015 with $\hat{\rho}_c=23.6$ [3]. The false alarm rate of GW150914 does

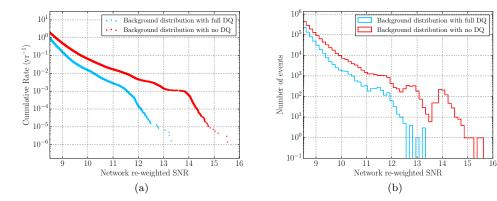


Figure 6: The background distribution in the edge bin before and after applying DQ vetoes. (6a) The cumulative rate of background triggers in the edge bin as a function of re-weighted SNR. (6b) A histogram of background triggers in the edge bin. The red traces indicate the distribution of background triggers without noisy data removed from the analysis and the cyan traces indicate the distribution of background triggers with all data quality vetoes applied.

not change significantly when noisy data are removed from the analysis, which can be seen in Table 2. This is an expected result as GW150914 is louder than the entire background distribution in the bulk bin.

Analysis configuration	False alarm rate (yr^{-1})
All vetoes applied	$< 5.17 \times 10^{-6}$
No vetoes applied	$< 4.43 \times 10^{-6}$

Table 2: Table of bulk bin false alarm rates for GW150914. GW150914 is loud enough that its false alarm rate does not change significantly when noisy data are removed from the analysis. Any change in false alarm rate is due to small changes in the total analysis time after data removal.

7. Analysis containing GW151226

The extended analysis containing GW151226 lasted from December 3, 2015 - January 19, 2016 and contained a total of 16.7 days of coincident detector data. Of this 16.7 days, 6.5% was considered unfit for astrophysical analysis and was removed from the data set.

7.1. Search sensitivity

Figure 7 shows the change in VT when DQ vetoes are applied to the analysis containing GW151226. For this analysis, the lowest chirp mass bin, which contains BNS signals, shows a slight improvement when vetoes are applied. This improvement is discussed

further in section 7.2. Similar to the analysis containing GW150914, the higher chirp mass bins show an improvement in search sensitivity for both values of IFAR.

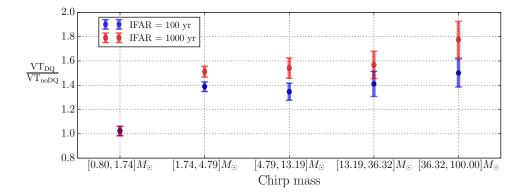


Figure 7: The change in search sensitivity when DQ vetoes are applied for the analysis containing GW151226. The error bars show the 1 σ error from each VT calculation combined in quadrature. The lowest chirp mass bin, which contains BNS signals, shows a small improvement in sensitivity when vetoes are applied, though the error bars are consistent with a VT ratio of 1. For marginally significant signals at IFAR = 100, the measured value of VT increases by 27-62% in higher chirp mass bins. For highly significant signals at IFAR = 1000, the measured value of VT increases by 45-90% in higher chirp mass bins.

7.2. BNS bin

As expected from Figure 7, there is a small improvement in the BNS background distribution when DQ vetoes are applied. Figure 8 shows the background distributions in the BNS bin with and without noisy data removed. Although the $\hat{\rho}_c$ of the loudest background event does not change considerably, there is a noticeable gap between the two background distributions that is visible at $\hat{\rho}_c > 9.7$ and widens to an order of magnitude difference in FAR at $\hat{\rho}_c \approx 10.5$.

7.3. Bulk bin

The background distribution in the bulk bin changes significantly when DQ vetoes are applied, which is shown in Figure 9. There is a visible difference between the two distributions beginning at $\hat{\rho}_c = 9$. The difference in cumulative rate reaches an order of magnitude at $\hat{\rho}_c \sim 10$ and continues to grow for larger values of $\hat{\rho}_c$. The reduction of the background distribution through the application of DQ vetoes is particularly impactful for GW151226, which is discussed in Section 7.3.1.

7.3.1. GW151226 The second binary black hole system discovered in the first observing run, GW151226 [4], is indicated by the vertical dotted line at $\hat{\rho}_c = 12.7$ in Figure 9. When noisy data are removed from the analysis, the background distribution in the bulk bin is reduced and GW151226 is the loudest event in the analysis. The false alarm rate of GW151226 decreases by over two orders of magnitude, resulting in

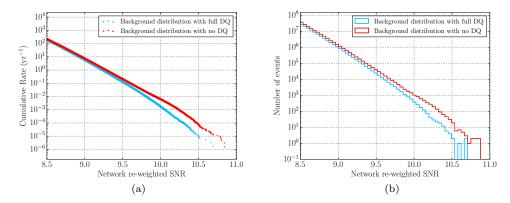


Figure 8: The background distribution in the BNS bin before and after applying DQ vetoes. (8a) The cumulative rate of background triggers in the BNS bin as a function of re-weighted SNR. (8b) A histogram of background triggers in the BNS bin. The red traces indicate the distribution of background triggers without noisy data removed and the cyan traces indicate the distribution of background triggers with all vetoes applied.

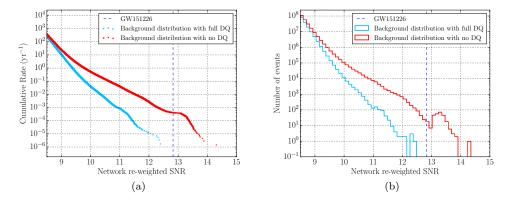


Figure 9: The background distribution in the bulk bin before and after applying DQ vetoes. (9a) The cumulative rate of background triggers in the bulk bin as a function of re-weighted SNR. (9b) A histogram of background triggers in the bulk bin. The red traces indicate the distribution of background triggers with no data removed from the analysis. The cyan traces indicate the distribution of background triggers with all DQ vetoes applied. The dotted line indicates GW151226, which was recovered with $\hat{\rho}_c = 12.7$. If DQ vetoes are not applied, GW151226 is nolonger louder than the entire background distribution.

a clear detection. The false alarm rates before and after DQ vetoes are applied are listed in Table 3.

Analysis configuration	False alarm rate (yr ⁻¹)
All vetoes applied	$< 5.39 \times 10^{-6}$
No vetoes applied	1.30×10^{-3}

Table 3: Table of bulk bin false alarm rates of GW151226. The false alarm rate of GW151226 increases from less than 1 in 186000 years to 1 in 770 years if data with excess noise is not removed from the analysis.

7.4. Edge bin

Figure 10 shows the background distribution in the edge bin before and after DQ vetoes have been applied. The background distribution of the edge bin in the analysis containing GW151226 is significantly reduced for all values of $\hat{\rho}_c$ when DQ vetoes are applied.

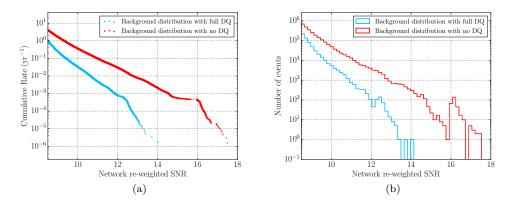


Figure 10: The background distribution in the edge bin before and after applying DQ vetoes. (10a) The cumulative rate of background triggers in the edge bin as a function of re-weighted SNR. (10b) A histogram of background triggers in the bulk bin. The red traces indicate the distribution of background triggers without removing noisy data and the cyan traces indicate the distribution of background triggers with all vetoes applied.

8. Limiting noise sources

The sensitivity of the search is limited by instrumental features that result in high $\hat{\rho}_c$ triggers and tails in the background distributions. This section uses two particular instrumental noise sources from the analysis containing GW150914 as case studies.

8.1. Blip transients

Blip transients [15] are band-limited noise transients that occur in both the Hanford and Livingston detectors. They do not occur in coincidence between the two LIGO detectors and are not candidate gravitational wave signals. Due to their short duration

in LIGO's sensitive frequency band, the χ^2 test is not as effective at down-weighting these noise transients and they have been a common source of high re-weighted SNR background triggers. Figure 11 shows a time-frequency representation of a blip transient.

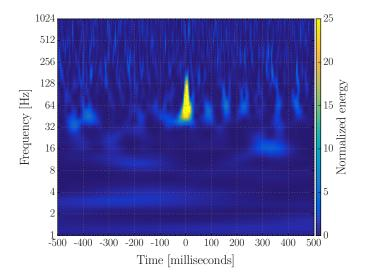


Figure 11: A time-frequency representation [25] of the Livingston strain channel at the time of a blip transient. This visualization of a blip transient demonstrates their typical features: band-limited, short duration, and little visible frequency structure.

Figure 12 shows a time-domain representation of a blip transient in the Livingston strain channel. The dotted line on top of the strain data represents a template waveform that reported a high re-weighted SNR at the time of this blip transient. Both curves have been filtered to isolate the parts of the signal that are in LIGO's sensitive frequency band. The template waveform is a high mass system $M_{\rm total} = 98.34~{\rm M}_{\odot}$) with an anti-aligned effective spin of -0.97. This waveform is among the shortest duration templates used in the analysis, spending less than 0.1 seconds in LIGO's sensitive frequency band.

The region of the astrophysical parameter space where the χ^2 test is ineffective at down-weighting blip transients is small. This is demonstrated in Figure 13, which shows triggers from the Livingston detector during the analysis containing GW150914. Each point represents the highest single detector re-weighted SNR measured in that region of the parameter space. Figure 13a shows this trigger set binned by total mass and effective spin. Templates that overlap with blip transients and produce high re-weighted SNR triggers, such as the template plotted in Figure 12, are constrained to the region where $M_{\rm total} > 80 {\rm M}_{\odot}$ and $\chi_{\rm eff} < -0.5$. This region contains only 65 waveform templates out of 249077 total waveforms in the template bank; the majority of the template bank is capable of rejecting blip glitches using the χ^2 test.

The region of the template bank where the χ^2 test is ineffective can also be visualized in terms of the duration of the template waveform. Figure 13b shows the same trigger set binned by the peak frequency and duration of the template waveform.

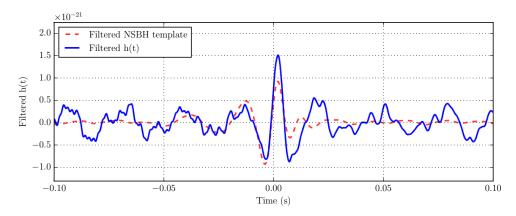


Figure 12: A filtered time-domain representation of the Livingston strain channel h(t) at the time of a blip transient. The dotted line is a filtered CBC waveform that reported a high re-weighted SNR value at the time of the blip transient. Both sets of data have been zero-phase bandpass filtered to isolate the frequency range that aLIGO is sensitive to. The short duration and high overlap of these two curves causes the χ^2 to be ineffective at down-weighting these transients

In this view of the parameter space, the templates with the highest re-weighted SNR are contrained to the region where the duration of the template in LIGO's sensitive frequency band is less than 0.1 seconds. In this region, the duration of the template is on the same time scale as instrumental transients such as blip transients.

Mitigation of blip transients is a high priority but is difficult since they rarely couple into instrumental witness sensors and are not high enough in amplitude to be removed by the gating process. Since an instrumental cause has not yet been identified, a modified ranking statistic that is capable of better discriminating blip transients from gravitational wave signals has been developed and implemented for the second observing run.

8.2. 60-200 Hz noise

A second problematic noise source that was present at Livingston during the first observing run was the "60-200 Hz" noise. Figure 14 shows a time-frequency visualization of this noise on both 200 second and 20 minute time scales. This noise source appears for several minutes at a time as arc-like patterns in the time-frequency plane. This noise source causes loud background triggers when analyzing the Livingston data, including the band of triggers with a template duration of \sim 4 seconds in Figure 13b. Although the arc-like patterns in Figure 14b are similar to those caused by scattered light [26], the exact cause of this noise is not yet fully understood.

9. Conclusions

Data quality vetoes improved the sensitivity of the PyCBC search in Advanced LIGO's first observing run. Although the sensitivity of the search to BNS signals was not

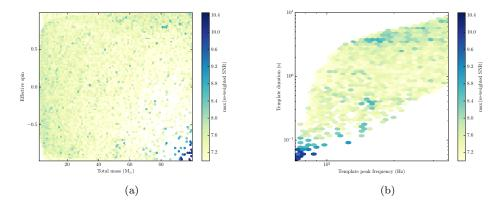


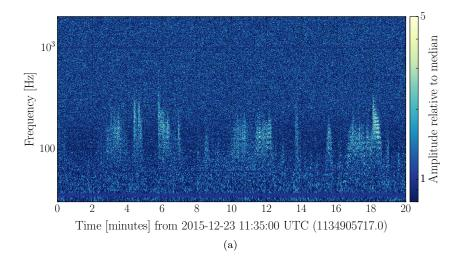
Figure 13: Single detector triggers from the Livingston detector during the analysis containing GW150914. (13a) Triggers binned by total mass and effective spin. The highest re-weighted SNR triggers are constrained to the bottom corner of the plot, bounded by $M_{\rm total} > 80$ and $\chi_{\rm eff} < -0.5$. (13b) Triggers binned by the peak frequency and duration of the template waveform. The loudest triggers in re-weighted SNR are constrained to the area of the parameter space with template durations < 0.1 seconds. The small cluster of loud triggers with a template duration of roughly 4 seconds corresponds to the 60-200 Hz noise discussed in Section 8.2.

dramatically affected, VT improved significantly for higher mass sources when DQ vetoes are applied.

The gravitational wave signal GW150914 was strong enough that it was louder than all background events regardless of what data were removed from the search. As such, DQ vetoes did not improve its significance. The false alarm rate of LVT151012, which occurred during the same analysis period, was improved from 0.69 yr⁻¹ to 0.33 yr⁻¹ when vetoes were applied. The false alarm rate of the second gravitational wave signal discovered in O1, GW151226, was decreased by over two orders of magnitude when DQ vetoes were applied, which resulted in a clear detection. The production and application of DQ vetoes was critical for increasing overall sensitivity in Advanced LIGO's first observing run and similar methods were employed during the second observing run.

10. Acknowledgements

The authors gratefully acknowledge the support of the United States National Science Foundation (NSF) for the construction and operation of the LIGO Laboratory and Advanced LIGO as well as the Science and Technology Facilities Council (STFC) of the United Kingdom, the Max-Planck-Society (MPS), and the State of Niedersachsen/Germany for support of the construction of Advanced LIGO and construction and operation of the GEO600 detector. Additional support for Advanced LIGO was provided by the Australian Research Council. The authors gratefully acknowledge the Italian Istituto Nazionale di Fisica Nucleare (INFN), the French Centre National de la Recherche Scientifique (CNRS) and the



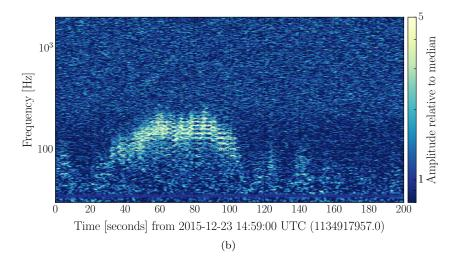


Figure 14: Time-frequency spectrograms of the 60-200 Hz noise. (14a) A 20 minute time scale shows the 60-200 Hz noise appearing for several minutes at a time. This time scale and frequency range is damaging to CBC searches and has often been found responsible for loud background events. (14b) A 200 second time scale reveals the arc-like shape of the noise in the time-frequency plane. This period of noise caused a loud trigger in the PyCBC background.

Foundation for Fundamental Research on Matter supported by the Netherlands Organisation for Scientific Research, for the construction and operation of the Virgo detector and the creation and support of the EGO consortium. The authors also gratefully acknowledge research support from these agencies as well as by the Council of Scientific and Industrial Research of India, the Department of Science and Technology, India, the Science & Engineering Research Board (SERB), India,

the Ministry of Human Resource Development, India, the Spanish Agencia Estatal de Investigación, the Vicepresidència i Conselleria d'Innovació, Recerca i Turisme and the Conselleria d'Educació i Universitat del Govern de les Illes Balears, the Conselleria d'Educació, Investigació, Cultura i Esport de la Generalitat Valenciana, the National Science Centre of Poland, the Swiss National Science Foundation (SNSF), the Russian Foundation for Basic Research, the Russian Science Foundation, the European Commission, the European Regional Development Funds (ERDF), the Royal Society, the Scottish Funding Council, the Scottish Universities Physics Alliance, the Hungarian Scientific Research Fund (OTKA), the Lyon Institute of Origins (LIO), the National Research, Development and Innovation Office Hungary (NKFI), the National Research Foundation of Korea, Industry Canada and the Province of Ontario through the Ministry of Economic Development and Innovation, the Natural Science and Engineering Research Council Canada, the Canadian Institute for Advanced Research, the Brazilian Ministry of Science, Technology, Innovations, and Communications, the International Center for Theoretical Physics South American Institute for Fundamental Research (ICTP-SAIFR), the Research Grants Council of Hong Kong, the National Natural Science Foundation of China (NSFC), the Leverhulme Trust, the Research Corporation, the Ministry of Science and Technology (MOST), Taiwan and the Kavli Foundation. The authors gratefully acknowledge the support of the NSF, STFC, MPS, INFN, CNRS and the State of Niedersachsen/Germany for provision of computational resources.

11. References

- [1] J. Aasi et al. Advanced LIGO. Class. Quant. Grav., 32:074001, 2015.
- S. Babak et al. Searching for gravitational waves from binary coalescence. Phys. Rev. D, 87:024033, 2013.
- [3] B. P. Abbott et al. Observation of gravitational waves from a binary black hole merger. Phys. Rev. Lett., 116:061102, 2016.
- [4] B.P. Abbott et al. GW151226: Observation of Gravitational Waves from a 22-Solar-Mass Binary Black Hole Coalescence. *Phys. Rev. Lett.*, 116:241103, 2016.
- [5] S. Usman et al. An improved pipeline to search for gravitational waves from compact binary coalescence. Class. Quantum Grav., 33:215004, 2016.
- [6] K. Cannon et al. Toward early-warning detection of gravitational waves from compact binary coalescence. The Astrophysical Journal, 748:136, 2012.
- [7] S. Privitera et al. Improving the sensitivity of a search for coalescing binary black holes with nonprecessing spins in gravitational wave data. Phys. Rev. D, 89:024003, 2014.
- [8] C. Messick et al. Low-latency analysis framework for the prompt discovery of compact binary mergers in gravitational wave data. *Phys. Rev. D*, 95:042001, 2017.
- [9] A. Nitz et al. ligo-cbc/pycbc: O2 production release 11. https://doi.org/10.5281/zenodo. 556097, April 2017.
- [10] T. Dal Canton et al. Implementing a search for aligned-spin neutron star-black hole systems with advanced ground based gravitational wave detectors. Phys. Rev. D, 90(8):082004, 2014.
- [11] B. P. Abbott et al. Observing gravitational-wave transient GW150914 with minimal assumptions. Phys. Rev. D, 93:122004, 2016.
- [12] S. Klimenko et al. Coherent method for detection of gravitational wave bursts. Class. Quantum Grav., 25:114029, 2008.
- [13] R. Lynch et al. An information-theoretic approach to the gravitational-wave burst detection problem. 2015. arXiv:1511.05955.
- [14] N. J. Cornish and T. B. Littenberg. Bayeswave: Bayesian inference for gravitational wave bursts and instrument glitches. Class. Quantum Grav., (32):135012, 2015.
- [15] B. P. Abbott et al. Characterization of transient noise in Advanced LIGO relevant to gravitational wave signal GW150914. Class. Quantum Grav., 33:134001, 2016.
- [16] L. K. Nuttall et al. Improving the Data Quality of Advanced LIGO Based on Early Engineering Run Results. Class. Quantum Grav., 32:245005, 2015.

- [17] J. Aasi et al. Characterization of the LIGO Detectors during their Sixth Science Run. Class. Quantum Grav., 32:115012, 2015.
- [18] J. McIver. Data Quality Studies of Enhanced Interferometric Gravitational Wave Detectors. Class. Quantum Grav., 29:124010, 2012.
- [19] B. Allen. A chi-squared time-frequency discriminator for gravitational wave detection. *Phys. Rev. D*, 71:062001, 2005.
- [20] A. Taracchini et al. Effective-one-body model for black-hole binaries with generic mass ratios and spins. Phys. Rev. D, 89(6):061502, March 2014.
- [21] M. Pürrer. Frequency domain reduced order model of aligned-spin effective-one-body waveforms with generic mass-ratios and spins. Phys. Rev. D, 93:064041, 2016.
- [22] B. P. Abbott et al. GW150914: First results from the search for binary black hole coalescence with Advanced LIGO. Phys. Rev. D, 93:122003, 2016.
- [23] P. C. Peters and J. Mathews. Gravitational radiation from point masses in a Keplerian orbit. Phys. Rev., 131:435–439, 1963.
- [24] B. P. Abbott et al. Binary black hole mergers in the first advanced ligo observing run. Phys. Rev. X, 6:041015, 2016.
- [25] S. Chatterji et al. Multiresolution techniques for the detection of gravitational-wave bursts. Class. Quantum Grav., 21:S1809, 2004.
- [26] T. Accadia et al. Noise from scattered light in virgo's second science run data. Class. Quantum Grav., 27(19):194011, 2010.