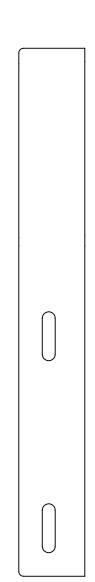
## NOTES CONTINUED:

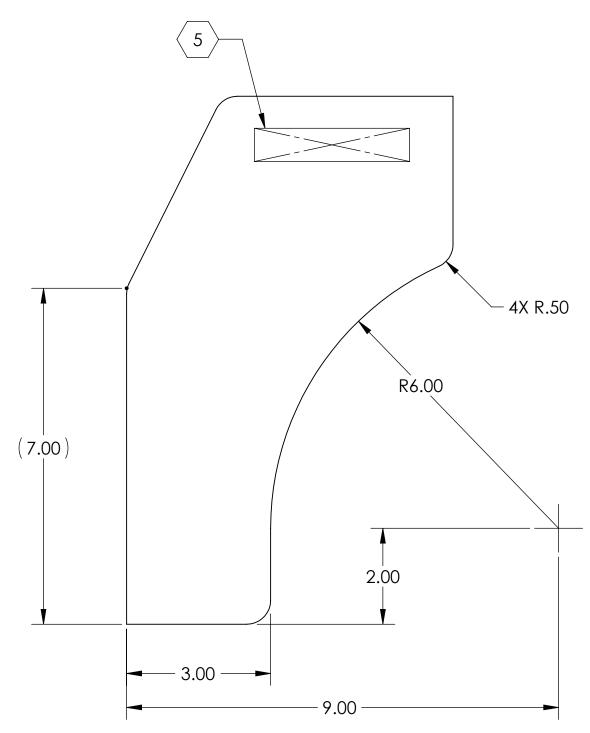
- (5) SCRIBE, ENGRAVE (A VIBRATORY TOOL MAY BE USED), LASER MARK OR MECHANICALLY STAMP (NO INKS OR DYES) DRAWING PART NUMBER, REVISION (AND VARIANT OR "TYPE" IF APPLICABLE) ON NOTED SURFACE OF PART FOLLOWED ON THE NEXT LINE WITH A THREE DIGIT SERIAL NUMBER. SERIAL NUMBERS START AT 001 FOR THE FIRST ARTICLE AND PROCEED CONSECUTIVELY. USE MINIMUM 0.12" HIGH CHARACTERS, UNLESS THE SIZE OF THE PART DICTATES SMALLER CHARACTERS SIZE OF THE PART DICTATES SMALLER CHARACTERS. EXAMPLE: DXXXXXX-VY, TYPE-XX, S/N XXX
- 6. APPROXIMATE WEIGHT: 2.1 LBS
- 7. MACHINE ALL SURFACES TO REMOVE OXIDES AND MILL FINISH, USE OF ABRASIVE REMOVAL TECHNIQUES IS NOT ALLOWED. REFER TO LIGO-E0900364
- 8. ALL PARTS SHALL BE MANUFACTURED IN ACCORDANCE WITH LIGO SPECIFICATION E0900364.
- ALL MATERIAL IS TO BE VIRGIN MATERIAL (i.e. NO WELD REPAIRS, PLUGS OR RECYCLED MATERIAL). NO REPAIRS SHALL BE MADE UNLESS APPROVED IN ADVANCE, AND IN WRITING, BY LIGO LABORATORY. REFER TO LIGO-E0900364.

8

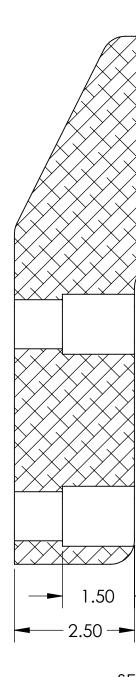
G

Н





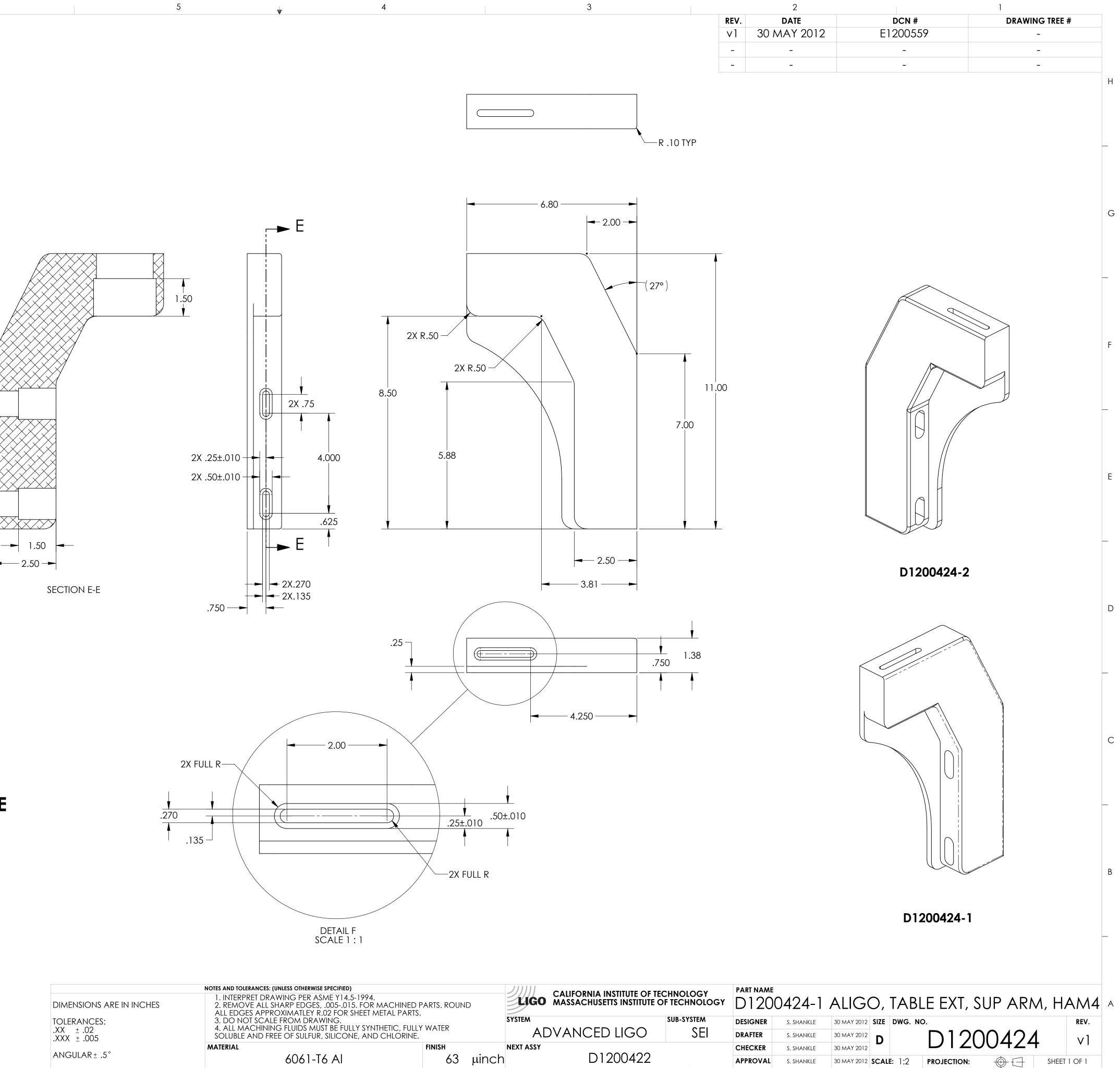
7



6

## D1200424-1 SHOWN D1200424-2 OPPOSITE

D



toi fi	RANCES	
-	± .02	•
·	+ .005	

6

∕∧

4

)	LIGO	CALIFORNIA INSTITUTE OF T MASSACHUSETTS INSTITUTE	ORNIA INSTITUTE OF TECHNOLO CHUSETTS INSTITUTE OF TECHN		
	SYSTEM		SUB-SYST		
	AD	VANCED LIGO	S		
µincł	NEXT ASSY	D1200422			
		2			

APPROVAL

s. shankle

2

30 MAY 2012 SCALE: 1:2

**PROJECTION:** 

Sheet 1 of 1

2			1	
REV.	DATE	DCN #	DRAWING TREE #	
v1	30 MAY 2012	E1200559	-	
-	-	-	-	
-	-	-	-	