



Searches for unmodeled Gravitational Waves associated with Gamma-Ray Bursts

APS meeting April 2008

Gareth Jones

For the LIGO Scientific Collaboration and Virgo Collaboration

G080236-00-Z



Motivation



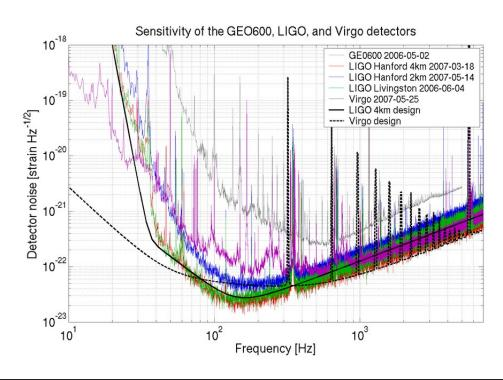
- Gravitational wave observations will be powerful complement to EM observations and provide tests of relativity
- Short GRBs: widely thought to be produced by NS-NS or NS-BH coalescence
 - GW emission well modeled (previous talk by Nick Fotopoulos)
- Long GRBs: most likely associated with hypernovae.
 - GW emission not well modeled
- This talk: search for unmodeled GWs from GRBs making use of the time and sky location obtained by EM observations
 - externally triggered GW searches benefit from reduced data set
 - fewer false alarms, higher detection confidence
 - http://www.lsc-group.phys.uwm.edu/ligovirgo/exttrig/

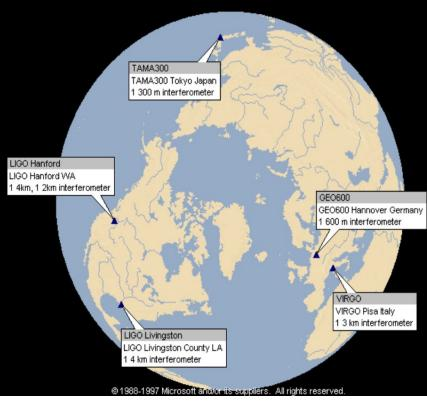


Data set: S5 and VSR1



- LIGO Science Run 5 (S5)
 Nov 4 2005 Oct 1 2007
- LIGO S5 + Virgo Science Run 1 (VSR1)
 - May 18 2007 Oct 1 2007

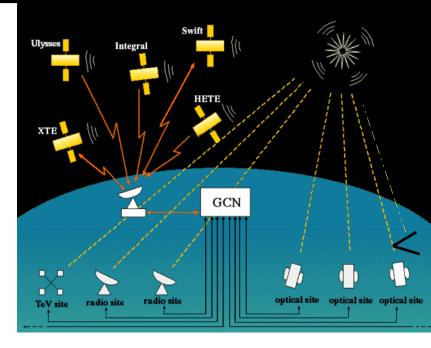




LSC GRBs observed during S5 & VSR1 (()) VRG

GCN circulars: http://gcn.gsfc.nasa.gov/
 – GPS times, sky position, redshift

- Validated list of EM observed GRBs
 - 213 GRBs during S5 times
 - ~70% with double detector LIGO data
 - ~45% with triple detector LIGO data
 - ~13% short GRBs
 - ~20% in joint LIGO-Virgo S5/VSR1 times



http://gcn.gsfc.nasa.gov/

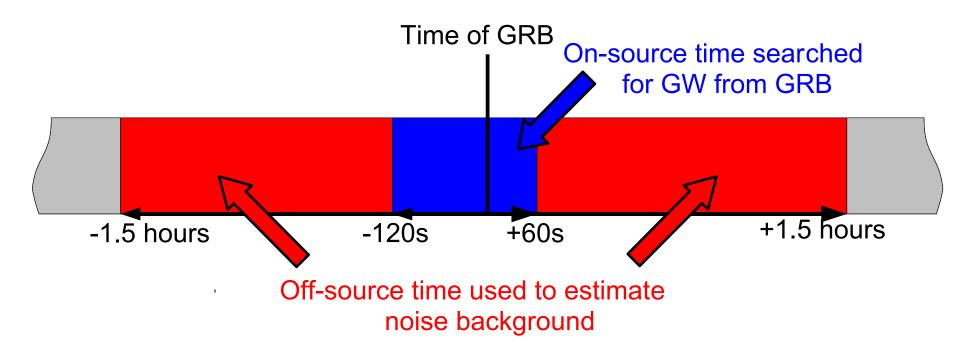
Goal: Search for GW coincident in time and sky position with each GRB

- Statistical analysis of entire GRB population for weak signals



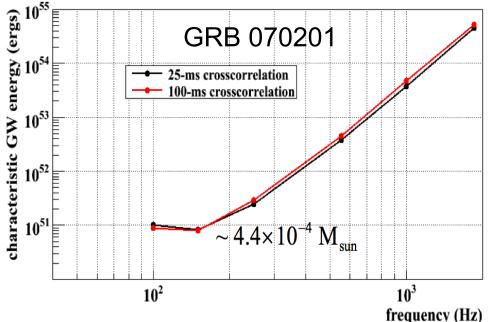
Searching for GRBs

- Multiple search pipelines used to analyse GW detector data
 - detection in multiple pipelines increases confidence
 - cross-correlation, coherent, excess power algorithms



Cross-correlation search

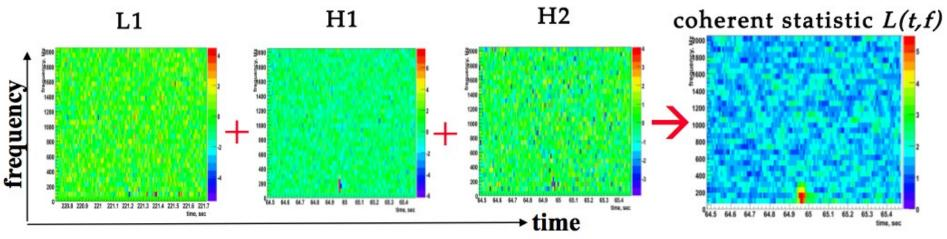
- Cross-correlate data from pairs of detectors
 - 25ms and 100ms time resolutions
- Used previously for LIGO S2-S4 searches (39 GRBs)
 - PRD 77 062004
 - statistical analysis of GRB set
- LIGO search for GRB 070201
 - ArXiv:0711.1163 (to appear in ApJ)
 - Soft Gamma-ray Repeater (SGR) models predict energy release <= 10⁴⁶ ergs
 - GW energy limits cannot exclude SGR in M31
- S5 pre-Virgo: On-line search results for 152 GRBs
 - upper limits on amplitude \sim few x 10⁻²¹ Hz^{-1/2}
 - off-line analysis in progress (better data quality and calibration)



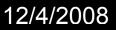


LSC Coherent Network Searches

- Use known sky position to coherently combine data from multiple detectors
 - maximize or minimize the signal-to-noise ratio of a GW with a given polarization
 - expect higher sensitivity than non-coherent methods
- Several coherent analysis packages have been developed and will be used to analyse LIGO-Virgo data:
 - coherent Wave Burst (Klimenko et al, PRD 72 122002 (2005))
 - Flare (Kalmus et al, CQG 24 S659-S669 (2007))
 - X-Pipeline (Chatterji et al, PRD 74 082005 (2006))

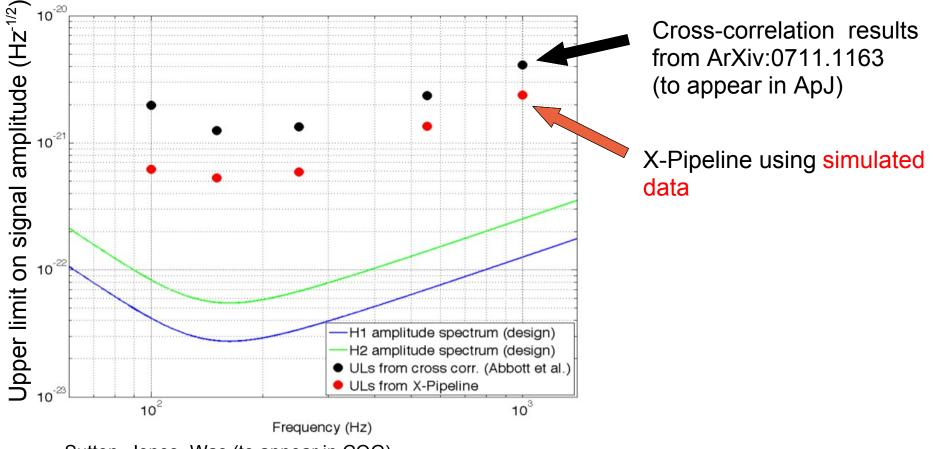


Klimenko et al, arXiv: 0802.3232v1, (to appear in CQG)



Sensitivity improvement

- Simulation of GRB 070201
- Injection of narrow-band simulated GW signals



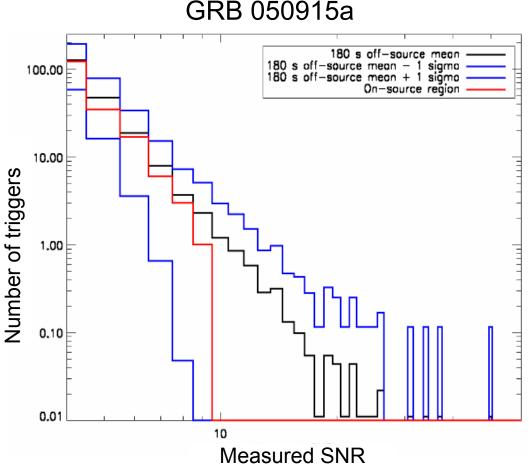
Sutton, Jones, Was (to appear in CQG)

12/4/2008



Wavelet detection filter

- Wavelet Detection Filter
 - excess power method for single detectors
 - wavelet decomposition of whitened data
 - search for coincidences
 between multiple detectors
- Used for Virgo search for GRB 050915a
 - arXiv:0803.0376v1
 - upper limit on hrss amplitude O(10⁻²⁰) Hz^{-1/2}
- Coherent approach to be implemented for S5/VSR1



12/4/2008

LSC Estimating search sensitivities

- Software injection of simulated GW signals into real detector data
- Use a common simulation engine to test all pipelines: Mock Data Challenge waveforms
 - linearly and circularly polarized sine-Gaussians
 - white noise bursts
 - inspiral and ringdown waveforms

efficiency = $\frac{\text{number of injected waveforms recovered}}{\text{total number of injected waveforms}}$



Calculating upper limits

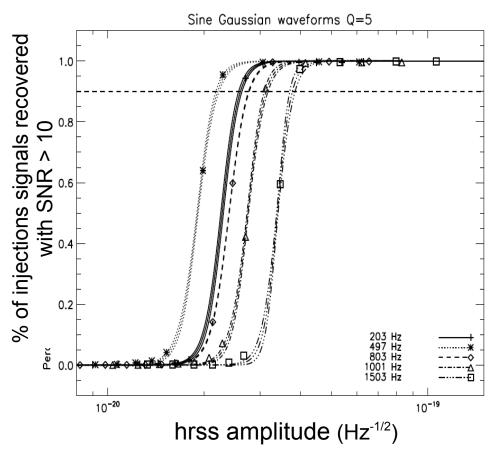
 Loudest event upper limit on hrss amplitude

$$h_{\rm rss} = \sqrt{\int_{-\infty}^{\infty} \left(|h_+(t)|^2 + |h_\times(t)|^2 \right) dt}$$

- $O(10^{-22} 10^{-20}) \text{ Hz}^{-1/2}$
- Upper limits on energy if GRB distance is known
 - z measured for ~30% of S5
 GRBs
 - for narrow band signals:

$$E_{GW} \sim \frac{\pi^2 c^3}{G} D^2 f_c^2 h_{rss}^2$$

- O(10⁵⁰) ergs for GRBs in M31
- O(10⁵⁴) ergs for GRBs at 100Mpc



arXiv:0803.0376v1

12/4/2008



Summary

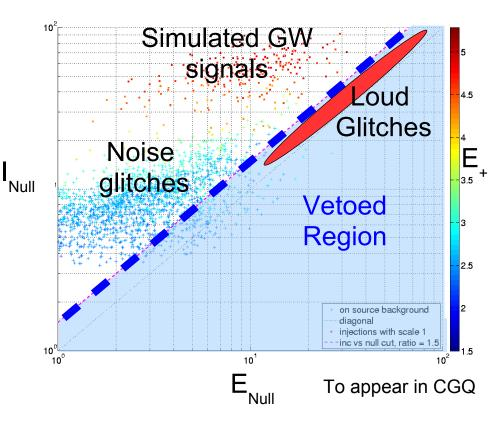


- GRB search of S5 LIGO data underway
- On-line cross-correlation method has results
- Coherent search methods promise better sensitivity
 - coherent combinations of LIGO detector data
- Results from multiple pipelines to be combined in single publication
 - Detection statements and amplitude upper limits
- Preparations for GRB search of S5/VSR1 data in progress
 - LIGO and Virgo data
 - new search technique (Wavelet detection filter)



- Coherent methods typically measure several properties of a GW candidate including energies of both GW polarizations and a null stream
 - Null stream type tests for glitch rejection
 - Chatterji et al, PRD 74 082005 (2006)
 - Schutz et al, CQG 22 S1321 (2005)
 - Klimenko et al, arXiv: 0802.3232v1, (to appear in CQG)
 - Loud Glitches: E_{Null} ~ I_{Null}
 - GW Signals: E_{Null} < I_{Null}

Analysis of simulated H1-H2 data



Statistical analysis of GRBs

- S2-S4 burst search for GRBs
 - PRD 77 062004
- Local probability, p_{local} = probability of off-source (background) yielding maximum cross correlation measured in the on-source
- Distribution under null hypothesis (dashed line)
- Most significant excess has a 1 in ~7 chance of occurring

