

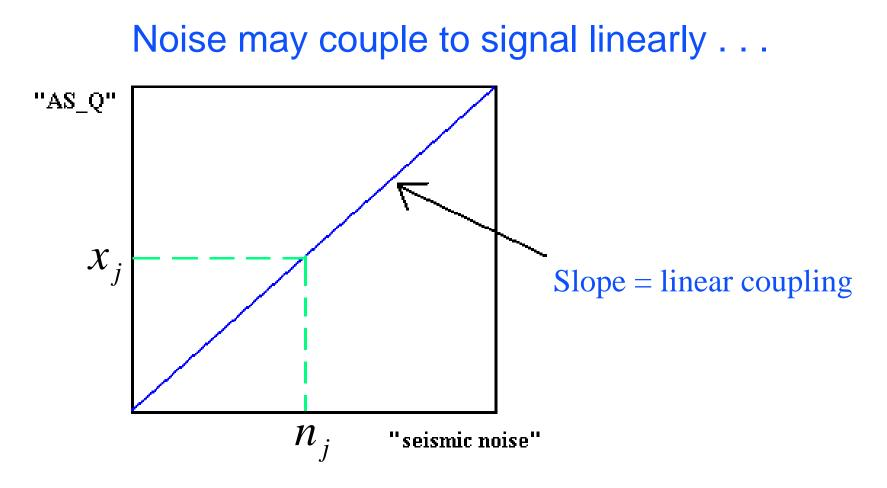
A Test for Nonlinear Couplings: Results from S1

Tiffany Summerscales Penn State University

LIGO-G030063-00-Z

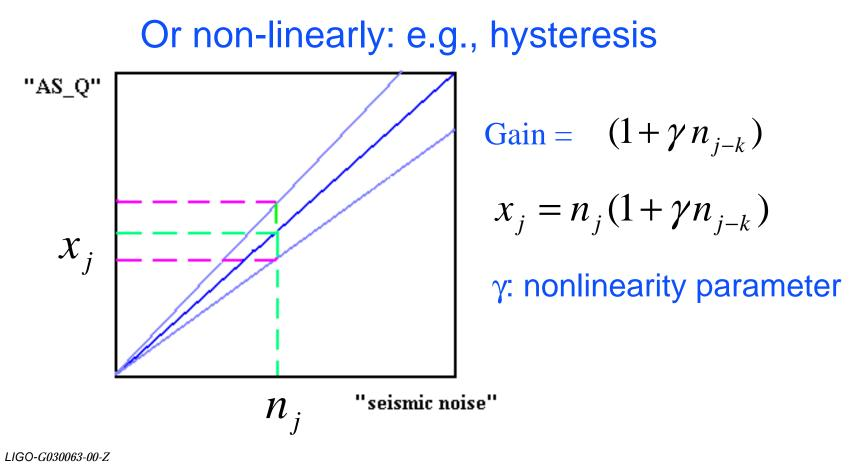


Coupling in LIGO data





Coupling in LIGO data



Test for Non-Linear Coupling: Summary

• Model: $x_j = n_j(1 + \gamma n_{j-k}) \rightarrow x_j = (\cos \theta) n_j(1 + (\tan \theta) n_{j-k})$

» $\gamma \rightarrow tan\theta$ more sensitive to small effects

- Apply a threshold and classify above-threshold data points as "events"
 - » A nonzero $\boldsymbol{\theta}$ will cause the events to deviate from a Poisson distribution
 - » A nonzero $\boldsymbol{\theta}$ will cause the intervals between events to deviate from an exponential distribution
- Evaluate χ^2 fit to exponential distribution
 - » χ^2 per degree of freedom v will be ≈ 1 to be consistent with $\theta = 0$
- Use value of χ^2 statistic to set confidence bounds on θ

LIGO

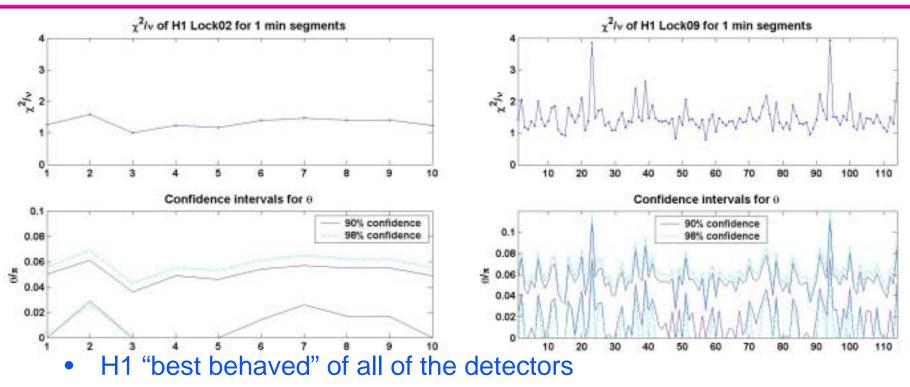


Apply test to S1 data

- Test applied to all lock stretches of S1 Playground data
 - » Applied to 2 min and 1 min long segments
- Data first restricted to 256-1024Hz frequency band
- Whitened using an AR model with 28 coefficients
- First and last 50 samples thrown out to avoid end effects of the whitening filter
- For calculating χ^2 statistic: threshold = 2.5, number of bins = 100



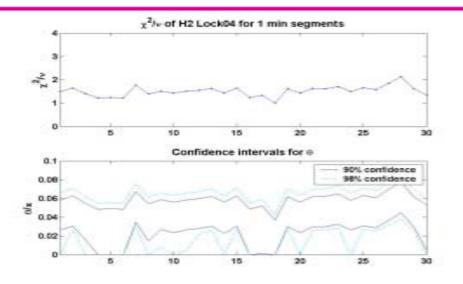
Results:H1



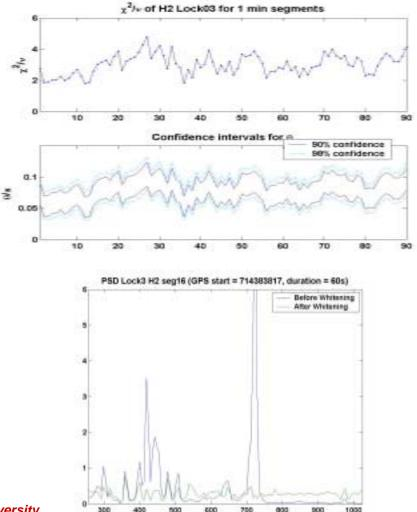
- » $\chi^2/v < 3$ almost all of the time
- Small deviations from θ consistent with 0 probably mostly due to inadequate whitening

LIGO-G030063-00-Z





- H2's average χ^2/ν higher than H1
 - » χ^2/ν range mostly between 1 and 4
 - » Higher average may be due to larger power lines
- χ²/v > 6 present at the same time as rung up violin modes



Hz.

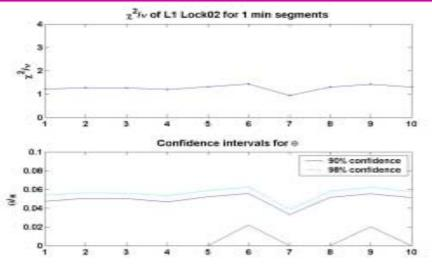
LIGO-G030063-00-Z

March 19, 2003

LIGO

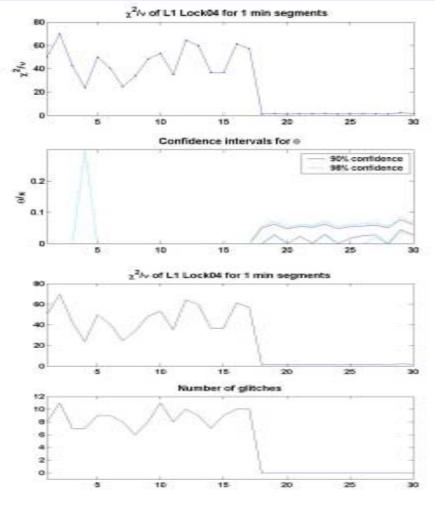
Penn State University





- Highest values of χ^2/ν
- Some high values correspond to violin mode ringup
- Most of the highest values seem to be caused by glitches
 - » Attempted removal of glitches since they skewed the normalization of the data causing the χ^2 test program to crash
 - » Evidently, not all effects of the glitches removed

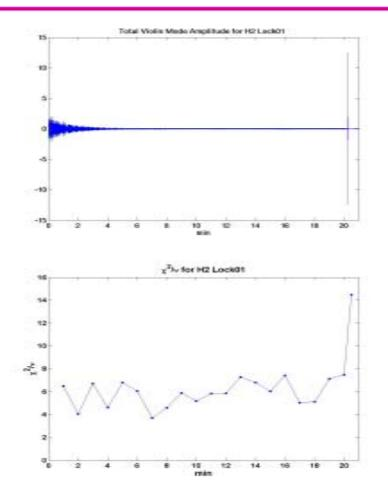
LIGO-G030063-00-Z



LIGO

LIGO Results from S1: Correlation between violin mode ringup and high χ^2

- All detectors have lock stretches with large amplitude violin modes
 - » H1 Lock01
 - » H2 Lock01, Lock05, Lock07
 - » L1 Lock10, Lock12
- Kalman filter used to remove the violin modes
- Times of high violin mode excitation still produce the highest values of χ^2/ν .
 - » For most lock stretches, χ^2/ν jumps by an order of magnitude.
- Evidently, the effects of the violin mode are not removed completely with the Kalman filter.



LIGO-G030063-00-Z



- High amplitude violin modes have effects which cannot be easily filtered out
- Insufficient whitening and glitches can fool the test
 - » Need to perfect whitening techniques and remove sources of large glitches
- Complete set of results posted on the web
 - » Available at http://gravity.phys.psu.edu/PSURG/
 - Login/Password: Available upon request, subject to collaboration data policy
 - Under Summerscales
- Test made into Matlab toolbox
 - » Available at http://gravity.phys.psu.edu/~tzs/toolbox/

LIGO-G030063-00-Z

LIGO