# **Update on the DMT Peak Monitor**

Edward Daw Louisiana State University

edaw@lsuligo.phys.lsu.edu
http://lsuligo.phys.lsu.edu/edaw/
homepage/homepage.html

August 21, 2002

LIGO-G020371-00-D

– Typeset by  $\ensuremath{\mathsf{FoilT}}\xspace{T} EX$  –

### **Peak Monitor Schematic**

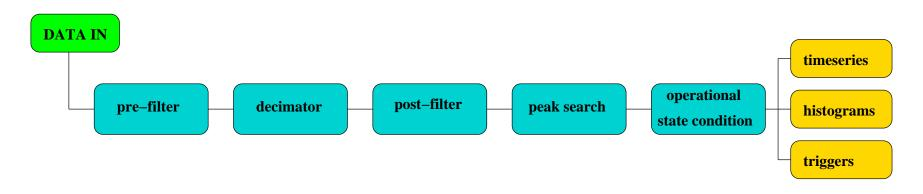
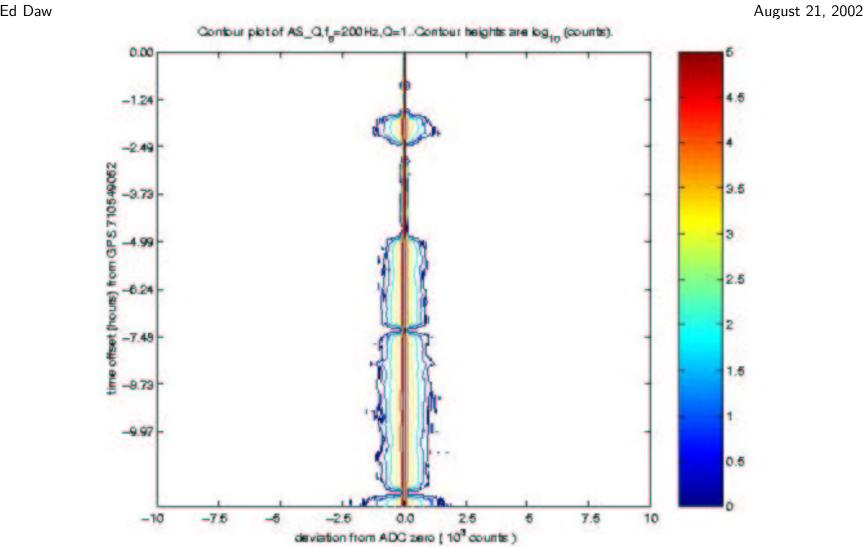


Figure 1: Schematic of Operation of Peak Monitor

Ed Daw

– Typeset by  $\ensuremath{\mathsf{FoilT}}\xspace{T} EX$  –

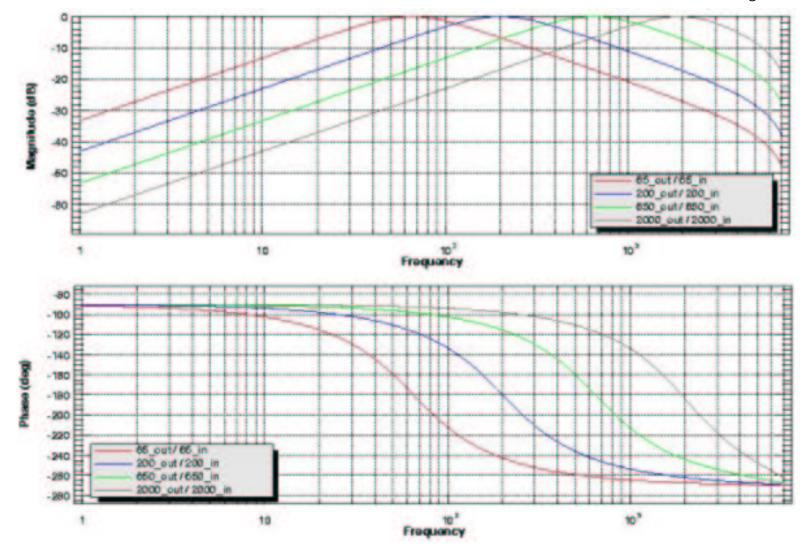


Ed Daw

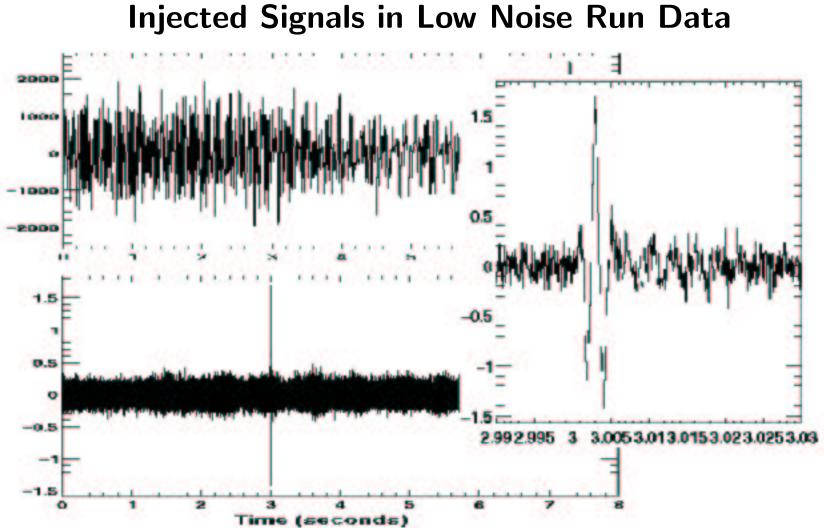
– Typeset by  $\ensuremath{\mathsf{FoilT}}\xspace{T_E\!X}$  –



Ed Daw

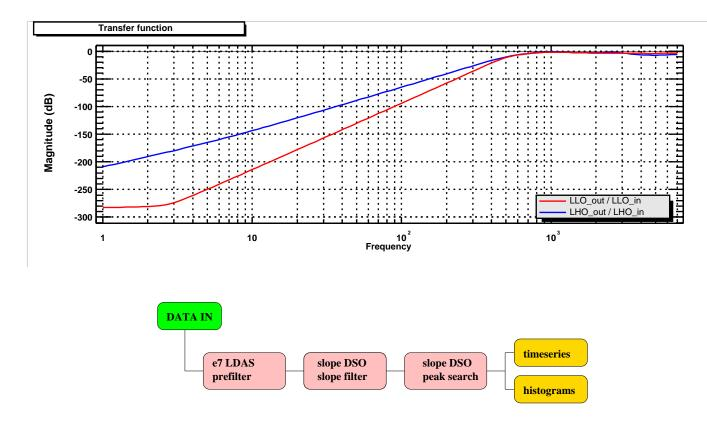


– Typeset by  $\ensuremath{\mathsf{FoilT}}\xspace{T} EX$  –



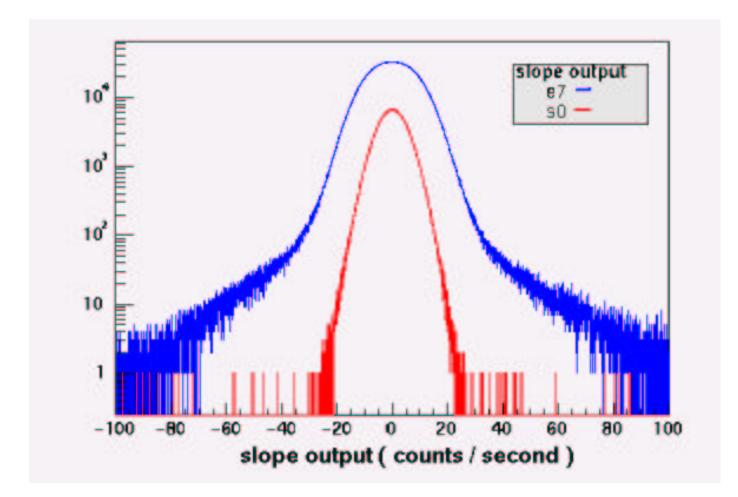
– Typeset by Foil $T_{E}X$  –

### PeakMon to Mimic Slope Detector Burst Search



Ed Daw

## Histograms of Prefiltered E7, LN run Data



### Conclusions

- PeakMon is intended as a very flexible tool for transient analysis
- PeakMon will run on H2 and L1 AS\_Q throughout the S1 run
- can be used as a run summary tool by shift scientists
- is being used for analysis of E7 and 12th July data
- is being used to check and optimize the slope DSO burst package