

LIGO Laboratory Operations

Plan for the Data Analysis & Computing Group

NSF Review of the LIGO Operations Proposal for FY2002 - 2006

LIGO Hanford Observatory
Hanford, Washington
26 February 2001

Albert Lazzarini LIGO Laboratory Caltech



Outline

- Data analysis & computing group organization, functions
- Staffing
- Budgets



Data and Computing Group Roles

- Throughout Engineering & Science Runs, the Laboratory's Data Analysis & Computing Group fulfills the following roles:
 - » LIGO science, data analysis: scientific staff are actively engaged in the astrophysics searches
 - » Simulation & Modeling: detector support, data analysis
 - » Continuous management and movement of large volumes of data
 - » Maintaining pipeline analyses running, archive running
 - » Software maintenance/improvements/enhancements
 - » LSC support, visitors
 - » LIGO Laboratory-wide IT support



Data and Computing Group: Organization

- Three subgroups:
 - » LIGO Data Analysis System Group (LDAS)
 - » Modeling and Simulation Group
 - » General Computing Group (IT support)



Data & Computing Group Activities Example LIGO Data Analysis System Group Activities

Early upper limit searches

- » Acquire, archive, process data from early engineering runs to set observational upper limits on gravitational wave source rates and strengths, etc.
- » Complete software environment for pipeline analyses through mock data challenges (MDCs) jointly within LSC

LIGO I Science Run astrophysical searches

- » Data analysis will become a key "business" of the Laboratory across all sites
 - Participation by LIGO scientists in astrophysical searches through the LSC, including use of multiple interferometer data streams (detector network)
 - Database, archive use & maintenance
 - Pipeline analysis SW and HW maintenance

LIGO-G010039-00-E— Continued R&D into algorithms, new technologies

Data Analysis & Computing Group

LDAS FTE allocation for activities during operations

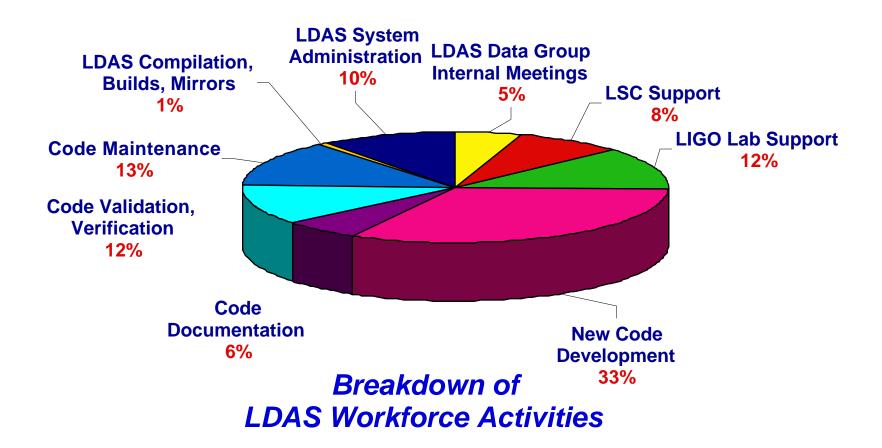
		LDAS Staffing Plan						
		LIGO			LIGO			
		Science	LIGO	LIGO	Science			
		Run;	Science	Science	Run; Data			
		Algorithm	Run; HW	Run; Data	Analysis &	Operations:	Operations:	SW Dev &
Personnel	FTE	Perf. Mon	Perf. Mon	Archival	Research	DB Mgmnt	Sys. Admin	Maint.
Graduate Student	2				2			
Postdoctoral Scholar	3	0.45	0.33	0.25	1.97			
Sci.	3.8	1.38	0.2	0.45	1.24			0.53
Sw. Eng	3.8	1.42						2.38
Contract SW Eng.	1							1
Contract DB Admin	1			0.5		0.5		
Contract HPSS Admin	1			0.5			0.5	
Contract LDAS-SysAdmin	1						1	
CIT Totals ->	16.6	3.25	0.53	1.7	5.21	0.5	1.5	3.91
Caltech Personnel	Students				2			
Classifications	Postdoctoral	0.45	0.33	0.25	1.97			
	Scientists	1.38	0.2	0.45	1.24			0.53
	SW Eng.	1.42						3.38
	SysAdmin			1		0.5	1.5	
LHO Sci*	1	0.2	0.2	0.2	0.2		0.2	
LLO Sci*	1	0.2	0.2	0.2	0.2		0.2	
LHO Eng*	1			0.5		0.2	0.3	
LLO Eng*	1			0.5		0.2	0.3	
LIGO Lab Totals ->	20.6	3.65	0.93	3.1	5.61	0.9	2.5	3.91

^{*} NOTE: LHO and LLO personnel are in the budgetary proposals from the respective sites LIGO-G010039-00-E



LDAS Operations

Statistics derived from historical data





Data & Computing Group Activities

Example Modeling & Simulation Group Activities

- LSC science search participation
 - » Simulated data for data analysis, Monte Carlo simulation of detection efficiencies, etc.
- Commissioning support
 - » Provide realistic simulations to assist in improving interferometer performance up to and during science run
- Development of physics models
 - » Improvement of physical optics and mechanical systems models
- Code improvement & optimization
 - » Parallel computing, client-server model, etc
- Improvement of the User Interfaces
 - » Simplify the setting up of simulation sessions and viewing of results

Data Analysis & Computing Group

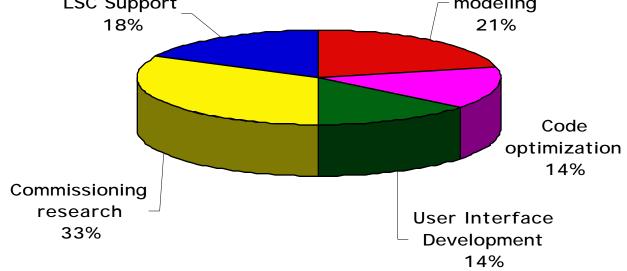
Modeling & Simulation FTE activities during operations

		Modeling & Simulation Staffing Plan					
			Code environ.	Code environ.			
		Code environ.	Development:	Development:	Code environ.	Detector	Data
		Development:	EM Fields,	Mechanical	Development:	Performance	Analysis
Personnel	FTE	Architecture	Optics	systems	GUI Develop.	Modeling	Simulation
Graduate Student	2					1	1
Postdoctoral Scholar	1			0.5		0.5	
Sci.	2	0.25	0.75			0.75	0.25
Sw. Eng	1				1		
Contract SW Eng.	1	0.75		0.25			
CIT Totals ->	7	1	0.75	0.75	1	2.25	1.25
Caltech Personnel	Students					1	1
Classifications	Postdoctoral			0.5		0.5	
	Scientists	0.25	0.75			0.75	0.25
	SW Eng.	0.75		0.25	1		



Modeling and Simulation Operations

Statistics derived from historical experience





Data & Computing Group Activities Example General Computing Group Activities

- System Administration Duties Performed by the GC group:
 - PC and PC server support: 75+ PCs, 5 NT servers
 - Unix systems support: 75+ Sun workstations
 - Unix Server support: 2 Enterprise servers, 6 smaller servers
 - Network Administration LSN (Caltech) and WAN (Laboratory-wide)
 - WEB administration for Laboratory and LSC functions
 - User and application support 300+ user accounts backed up, maintained, Application licensing for unix servers, PCs, etc.
 - Meetings support (visitor workstations, DHCP, A/V equipment etc.)
 - Purchasing of all hardware, sowftware for laboratory subgroups at Caltech
 - Document Control Center archive
 - Leadership and guidance to other Laboratory sites for IT support



Data Analysis & Computing Group

Principal General Computing activities during operations

		General Computing Staffing Plan				
		Server &	Desktop	LAN & WAN	Telecommunications	Web & DB
Personnel	FTE		•	Administration	Administration	Administration
Student Asst.	0.4		0.4			
www, DB Admin	0.5					0.5
Sci.	0.1			0.1		
Sr. Sys. Admin	1	0.2	0.15	0.3	0.35	
Asst. Sys. Admin	1	0.3	0.6	0.1		
Contract Sys. Admin.	1	0.25	0.75			
CIT Totals ->	4	0.75	1.9	0.5	0.35	0.5
Caltech Personnel	Students		0.4			
Classifications	DB Admin.					0.5
	Sci.			0.1		
	SysAdmin	0.5	0.75	0.4	0.35	
MIT Sys Admin*	1	0.3	0.6	0.1		
LHO Sys Admin*	1	0.15	0.5	0.1	0.13	0.12
LLO Sys Admin*	1	0.15	0.5	0.1	0.13	0.12
LIGO Lab Totals ->	7	1.35	3.5	0.8	0.61	0.74

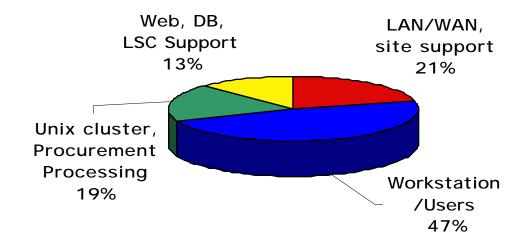
^{*} NOTE: MIT, LHO, and LLO personnel are in the budgetary proposals from the respective sites



General Computing Operations

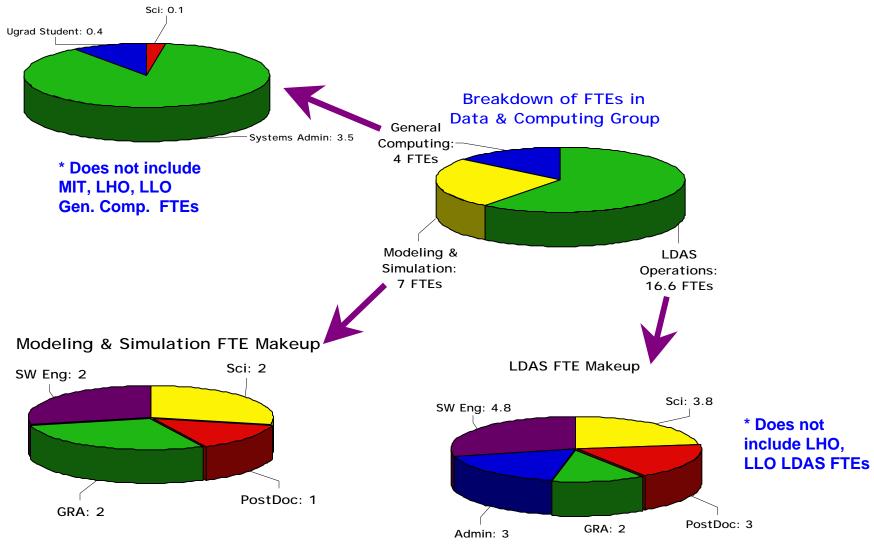
Statistics derived from historical experience

Breakdown of General Computir Workforce Activities





General Computing FTE Makeup





Increase for Full Operations

Budget						
Category	Increase	FY 2002	FY 2003	FY 2004	FY 2005	FY 2006
Basic Opera	tions					
*	CDS Hardware Maintenance	513,800	502,434	517,507	533,032	549,023
*	LDAS Maintenance	1,378,728	1,378,728	1,322,235	1,303,163	1,303,163
	Outreach	249,848	257,343	265,063	273,015	281,206
	Site Operations	558,485	575,240	592,497	610,272	628,580
*	Telecommunications / Networking	540,500	542,200	542,200	539,500	539,500
	Staff for Site LSC Support	254,678	262,318	270,187	278,293	286,642
Basic Opera	tions Totals	3,496,039	3,518,263	3,509,689	3,537,275	3,588,114
Operations \$	Support of Advanced R&D					
	Seismic Development	506,300	434,574			
	Engineering Staff	920,868	948,494	976,949	1,006,257	1,036,445
*	Simulation & Modeling Staff	282,485	293,949	305,614	317,772	330,617
R&D Total		1,709,652	1,677,017	1,282,562	1,324,029	1,367,062
Grand Total		5,205,691	5,195,280	4,792,252	4,861,304	4,955,176

^{*} Need recognized by NSF Review Panel



LIGO Data Analysis System LDAS Hardware Investment

- LIGO Laboratory is establishing a distributed network of data analysis installations covering all sites
 - » Managed/maintained by LDAS group (not a general computing function)
 - » 10+ enterprise class SMP unix (sun) servers for data distribution
 - » 5+ PC linux SMP servers for pipeline data preprocessing
 - » 500TB robotic archive based on HPSS
 - » 30TB 60TB RAID disk farms for data caching
 - » 5 separate linux PC clusters for parallel (MPI) pipeline analysis -total of 350+ PCs
 - » Gigabit/fast ethernet switches, fibre channel switches
- Total plant investment will be ~\$4M (with educational/GSA discounts, etc.)



LIGO Data & Computing Operations Budget LDAS Hardware Maintenance Budgetary Estimate

From Procurement Plan C90755-A

Hardware Class	Procurement Expense	Maintenance @ 30%/yr *
HPSS	\$1428.0K	\$428.4K
Servers	\$272.0K	\$81.6K
Switches	\$163.0K	\$48.9K
HW RAID, Small Robots	\$735.0K	\$220.5K

Subtotal for \$779.4K major hardware

\$987.5K**

Hardware Class	Procurement Expense	Maintenance @ 15%/yr	
Workststions, small switches, disks	\$1387.0K	\$208.1K	
Totals, per	¢2005 0K	¢007 5K**	

\$3985.0K

vear-> *LIGO-G010039-00-E*

^{*} Major equipment obtained at deep (educational, GSA) discounts carries non discounted maintenance fees; normal maintenance of 15% of list price becomes ~30% of discounted purchase price for LIGO

	Skew towards maintenance during first half: FY2002 - FY2004			
	Maintenance, per year	Maintenance, per year		
	\$779.4K	\$428.4K		
	Replacement Equipment	Replacement Equipment		
	\$208.1K	\$559.1K		
Total, per year	\$987.5K	\$987.5K		

^{**} Net maintenance costs for LDAS equipment are 25% per year of purchase price



LIGO Data & Computing Operations Budget LDAS Hardware Maintenance Budgetary Estimate

 Maintenance and replacement budget allocated to each site in order to take advantage of different tax and overhead structures among LIGO Laboratory sites.

Caltech+MIT: \$866k (includes \$295k OH)

LHO: \$314k (includes \$59k OH)

• LLO: \$199k (includes \$37k OH)

\$1379k



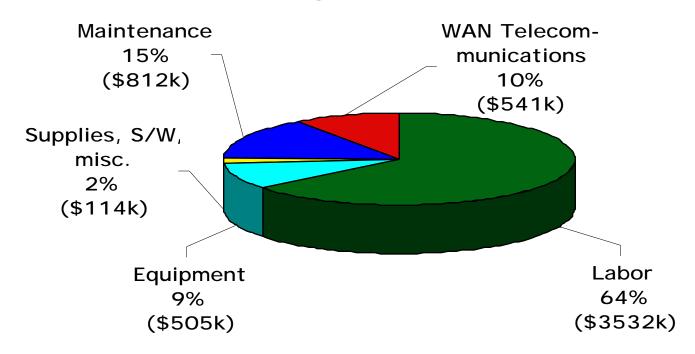
LIGO WAN

- LIGO is working with DOE, PNNL, Internet2, and Abilene to establish a high bandwidth WAN (OC3) across the laboratory
 - » Caltech & MIT are already accessible
 - » LHO uses Esnet via PNNL for present internet access
 - Established through an MOU between DOE and NSF in 1999
 - Present MOU accommodates up to 4xT1 bandwidth
 - Have begun move to OC3 via and ATM-ATM switch link between LHO and PNNL in Richland
 - Estimated costs for OC3 operations from LHO-PNNL-Seattle: \$340k/year
 - » LLO uses LAnet via LSU for present internet access
 - Established through affiliation of LSU and LIGO at Livingston
 - Present service accommodates up 1xT1 bandwidth
 - Have had several meetings with State & BellSouth representatives to discuss move to OC3
 - Estimated costs for OC3 operations from LLO-Baton Rouge: \$200k/year
 - » Total estimated WAN operations costs for LHO + LLO: \$540k/year

LIGO Data Analysis & Computing Budget

Breakdown

Data & Computing Group FY200 Budget Breakdown





Summary

- LIGO Laboratory on threshold of transition to scientific observatory:
 - » Participation in astrophysical searches by the Laboratory scientists through the LSC
 - » Data analysis will become a key "business" of the Laboratory across all sites
 - Database, archive use & maintenance
 - Pipeline analysis SW and HW maintenance
 - Continued R&D into algorithms, new technologies
 - » Collaboration within LSC requires continuing support by the Laboratory
 - » Simulation & modeling of interferometers needed to support detector understanding, data analysis
 - » LIGO WAN management crucial to daily operations